

## **Disclaimer**

The information contained herein is being provided by Intercorp Financial Services Inc. ("IFS" or the "Company") solely for informational purposes. This material is only a summary and does not contain all material information concerning the Company. Recipients of this presentation are not to construe the contents of this presentation as legal, tax or investment advice and should consult their own advisors in this regard. This presentation does not constitute an offer of, or an invitation to purchase, any of the Company's common shares in any jurisdiction in which such offer or invitation would be unlawful. All of the information contained herein and any related information is proprietary to the Company and recipients may not, directly or indirectly, disclose or permit its agents, representatives, or affiliates to disclose, such information for any purpose whatsoever. This presentation may not be photocopied, reproduced or distributed to others in whole or in part without the Company's prior written consent.

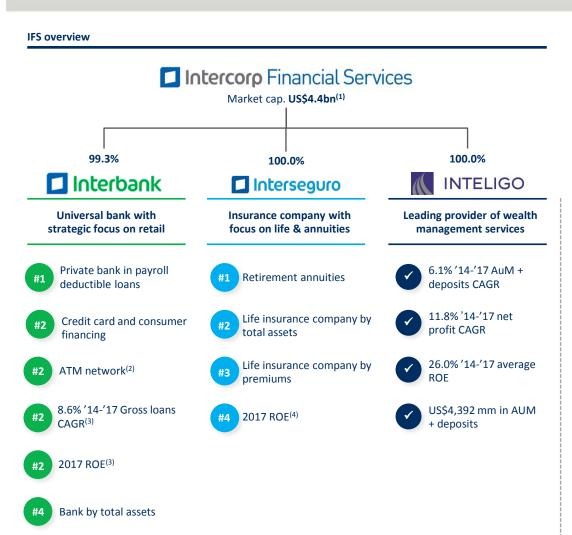
This presentation contains certain statements and estimates provided by the Company with respect to the anticipated future performance of the Company. Such forward-looking statements reflect the Company's current expectations or beliefs concerning future events, and actual results of operations may differ materially from historical results or current expectations in such forward-looking statements. Recipients are cautioned that any such forward-looking statements are and will be, as the case may be, subject to many risks, uncertainties and factors, including those relating to the consolidated operations and business of the Company. These and various other factors may adversely affect the estimates and assumptions on which these forward-looking statements are based, many of which are beyond our control. You are cautioned not to place undue reliance on these forward-looking statements, which are based on the current view of management on future events. Neither the Company nor its advisors, officers, employees, directors or agents, make any representation nor shall assume any responsibility in the event actual performance of the Company differs from what is provided herein. Moreover, the Company, its advisors, officers, employees, directors or agents shall not have any obligation whatsoever to update, correct, amend or adjust this presentation based on information attained or events occurred after its disclosure.

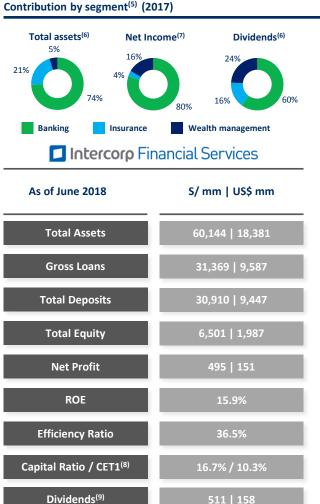
The Company prepares the financial information included in the presentation in accordance with International Financial Reporting Standards (IFRS). We have included in this presentation certain information reported by the Peruvian Superintendency of Banks, Insurance and Private Pension Fund Administrators (Superintendencia de Banca, Seguros y AFPs, or "SBS") and the Peruvian Securities Commission (Superintendencia del Mercado de Valores, or "SMV") for the Peruvian banking and insurance sector as a whole as well as for individual financial institutions in Peru, including Interbank and Interseguro, our subsidiaries, which report to the SBS and the SMV in accordance with accounting principles prescribed by the SBS ("Peruvian SBS GAAP" or "Local GAAP"). All financial information in this presentation regarding our relative market position and financial performance vis-a-vis the financial services and insurance sectors in Peru are based, out of necessity, on information obtained from SBS and SMV statistics. Information in this presentation regarding our relative market position and financial performance, however, do not include information relating to Inteligo, our subsidiary, as Inteligo is not regulated by and does not report to the SBS or the SMV. In addition, for certain financial information related to our compound annual growth rate we have included such information pursuant to Peruvian SBS GAAP in order to be able to show our growth over a longer period than three years. IFRS differs in certain respects from Peruvian SBS GAAP. Consequently, information presented in this presentation in accordance with Peruvian SBS GAAP or based on information from the SBS or SMV may not be comparable with our financial information prepared in accordance with IFRS.



**☐** Intercorp Financial Services

# IFS is a leading provider of financial services in Peru with a solid balance sheet and a diversified source of dividend flows





Source: SBS and Company information as of June 2018.

<sup>(1)</sup> As of September 20th, 2018.

<sup>(2)</sup> Considers 1,607 ATMs and 372 coin dispenser machines or 'monederos' as of June 2018.

<sup>(3)</sup> Ranking among four largest Peruvian banks.

<sup>(4)</sup> Ranking among ten largest Peruvian insurance companies.
ROE calculated based on Interseguro's standalone net income before the acquisition of S. Sura.

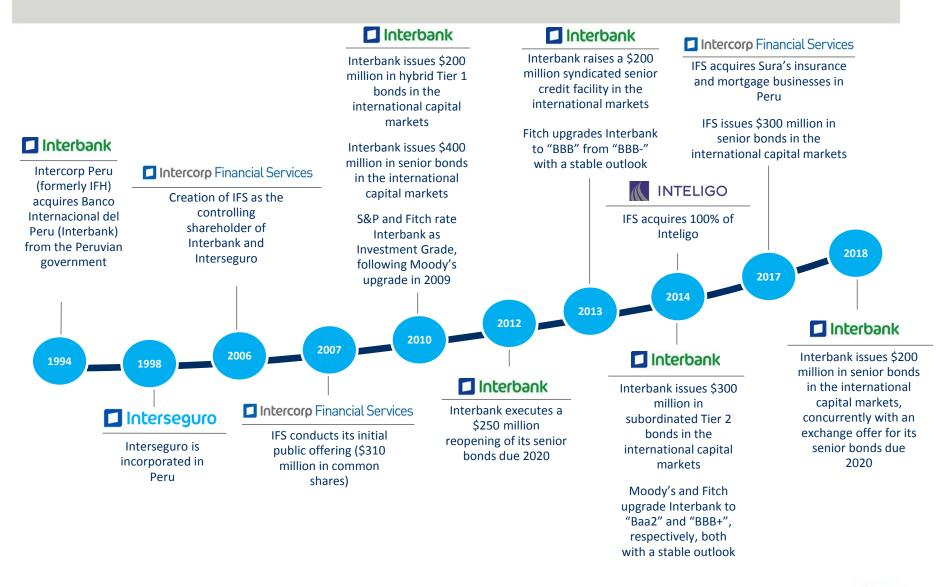
<sup>(5)</sup> Contribution before eliminations of intercompany transactions and holding company expenses.
(6) Based on assets for 2017 and dividends declared for 2017.

<sup>(7)</sup> Net Income in IFRS.

<sup>(8)</sup> For Interbank only.

<sup>(9)</sup> Dividends declared for year 2017.

# IFS has consolidated its leading position in the Peruvian financial system



# IFS is part of Intercorp, one of Peru's leading business groups

- Intercorp Peru is the holding company for one of Peru's largest economic groups, whose businesses are mainly focused on: financial services, retail, and education
- Over US\$ 5.5 bn in annual revenues(1)
- Two listed companies with a combined market capitalization of more than US\$ 7.3 bn<sup>(2)</sup>
- More than 73,000 employees(2)
- Over US\$ 2 bn raised in debt capital markets(1)







# **IFS: Key investment highlights**

- Solid macro and industry fundamentals
- Top performing economy in Latin America
- Growing middle class with potential for wealth creation
- Profitable financial system with low penetration and room for growth
- Unique platform to benefit from growth potential
- Leading retail banking platform
- Key player in life insurance business
- Growing wealth management business

Consistently delivering high growth & profitability

- Track record of sustainable growth
- Demonstrated ability to deliver superior results
- Consistently outperforming the system
- Clear strategy and strong corporate governance
- Steadily serving Peru's middle class and local corporates and SMEs
- Building analytical and digital capabilities for customer knowledge and superior experience
- Experienced management team and strong corporate governance

Unique combination of growth, profitability and asset quality

# **IFS: Key investment highlights**

- Solid macro and industry fundamentals
- Top performing economy in Latin America
- Growing middle class with potential for wealth creation
- Profitable financial system with low penetration and room for growth
- Unique platform to benefit from growth potential
- Leading retail banking platform
- Key player in life insurance business
- Growing wealth management business

Consistently delivering high growth & profitability

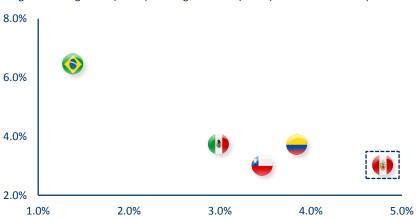
- Track record of sustainable growth
- Demonstrated ability to deliver superior results
- Consistently outperforming the system
- Clear strategy and strong corporate governance
- Steadily serving Peru's middle class and local corporates and SMEs
- Building analytical and digital capabilities for customer knowledge and superior experience
- Experienced management team and strong corporate governance

Unique combination of growth, profitability and asset quality

# Peru is the top performing economy in Latin America

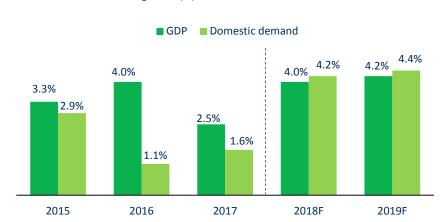
#### Peru has outperformed its LatAm peers since 2010

Avg. real GDP growth (X-axis) and avg. inflation (Y-axis) for the 2010-2017 period



#### Peru is poised to grow over the next years

GDP & domestic demand growth (%)

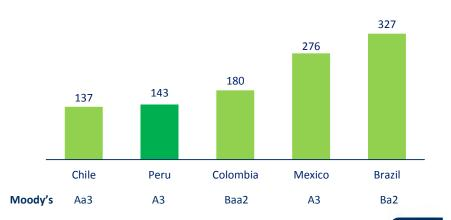


#### **Stable currency**



#### Attractive country risk profile

EMBIG spread (bps)(2)

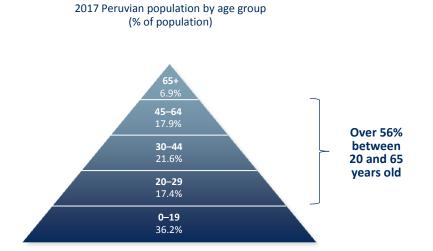


Source: BCRP, Bloomberg and EIU. For Peru's growth estimates, Inflation Report published by the Peruvian Central Bank, as of June 2018

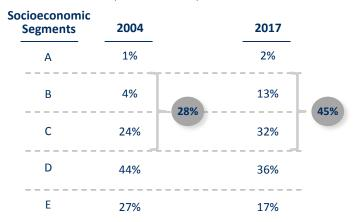


# Peru has an emerging middle class with potential for wealth creation

#### Peru has a young population with an emerging middle class



Peruvian households by socioeconomic segment<sup>(1)</sup> (% of households)



#### Peruvian economy reaching the tipping point that transformed Chile in the early 2000's

# Profile of Chilean financial system in 2004<sup>(2)</sup> GDP per capita: US\$6,211 Per capita: Retail loans: US\$1,380 Credit cards per capita: 0.2 Premiums<sup>(3)</sup>: US\$252 Pension AuM: US\$3,789 Profile of Chilean financial system in 2017 GDP per capita: US\$15,346 Per capita: Retail loans: US\$5,880 Credit cards per capita: 0.6 Premiums<sup>(3)</sup>: US\$731 Pension AuM: US\$3,789

Profile of Peruvian financial system in 2017

GDP per capita: US\$6,572

Per capita:

- Retail loans: US\$829

- Credit cards per capita: 0.3

- Premiums(4): US\$109

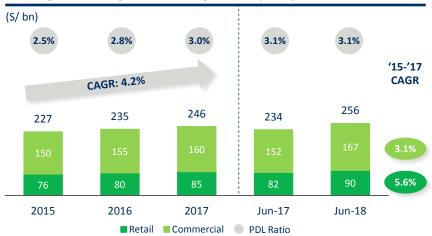
- Pension AuM: US\$1,516

Source: Enaho-INEI, Ipsos Peru, Apoyo Consultoria, World Bank, IMF, Peruvian SBS, Chilean SVS and Company information. Note: Under Peruvian SBS GAAP.

- (1) Apoyo Consultoria "Distribución de Hogares según NSE 2017 Peru Urbano".
- (2) Source: World Bank and Chilean SBIF.
- (3) AACH Asociación de Aseguradores de Chile.
- (4) APESEG Asociación Peruana de Empresas de Seguros.

# Peru has a profitable financial system with low penetration and room for additional growth

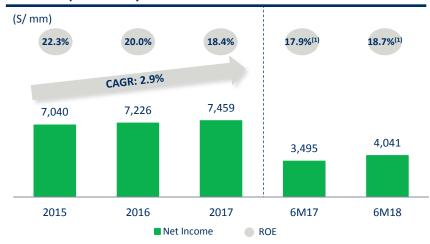
#### Stable gross loans growth and high asset quality



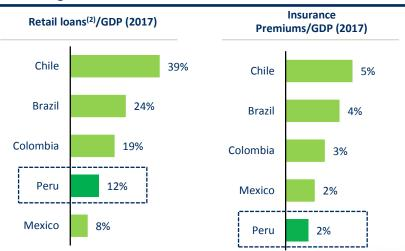
#### Solid total capital evolution



#### Sustained profitability



#### Room for growth in financial services



Source: SBS as of June 2018, EIU, INEI, Peruvian Central Bank, local financial regulators and 2017 Swiss Re Sigma Report. Note: Under Peruvian SBS GAAP.

<sup>(1)</sup> Annualized ROE for each period.

<sup>(2)</sup> Includes consumer and mortgage loans.

# **IFS: Key investment highlights**

- Solid macro and industry fundamentals
- Top performing economy in Latin America
- Growing middle class with potential for wealth creation
- Profitable financial system with low penetration and room for growth
- Unique platform to benefit from growth potential
- Leading retail banking platform
- Key player in life insurance business
- Growing wealth management business

Consistently delivering high growth & profitability

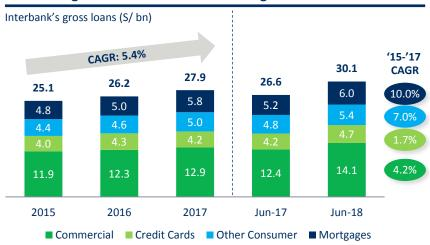
- Track record of sustainable growth
- Demonstrated ability to deliver superior results
- Consistently outperforming the system
- Clear strategy and strong corporate governance
- Steadily serving Peru's middle class and local corporates and SMEs
- Building analytical and digital capabilities for customer knowledge and superior experience
- Experienced management team and strong corporate governance

Unique combination of growth, profitability and asset quality



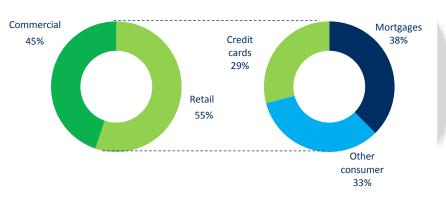
# Interbank has delivered sustained growth with a strategic focus on Retail

#### Diversified growth across different loan segments

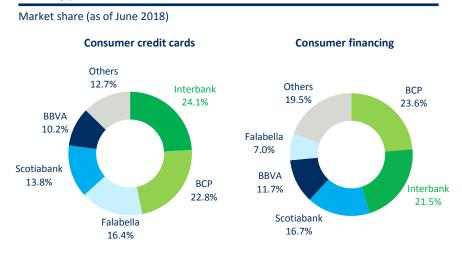


#### Strategic focus on retail and consumer financing...

Interbank's gross loans breakdown

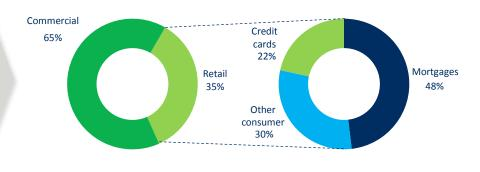


#### Leading position in credit cards and consumer loans



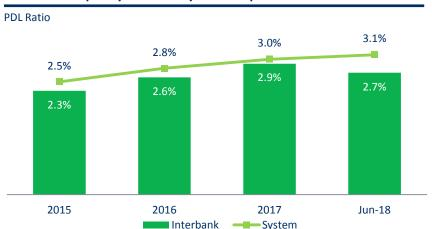
#### ... when compared to the system

System's gross loans breakdown

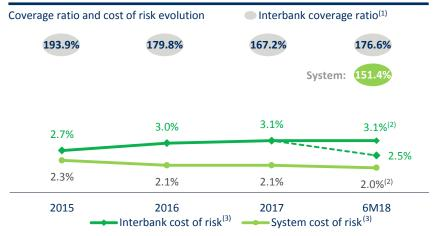


# Interbank has solid risk management capabilities

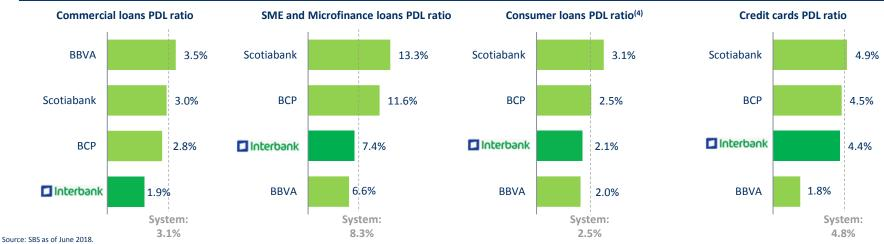
#### Better asset quality than the system despite focus on retail



#### Cost of risk reflects loan mix, resulting in high coverage ratio



#### **Balanced asset quality among businesses**



Note: Under Peruvian SBS GAAP.

<sup>(2)</sup> Cost of risk including the effect of voluntary provisions for S/ 100.0 million constituted in January 2018 to cover potential risks related to the exposure to the construction sector, net of a release of these provisions for S/ 14.5 million in the period. Excluding these items, cost of risk was 2.5% for Interbank and 2.0% for the system, for the six months ended June 30, 2018.

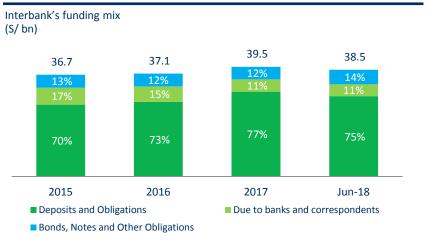


(3) Cost of risk is calculated as provision expense(4) Consumer loans excluding credit card loans.

<sup>(1)</sup> Allowance for loan losses as a percentage of past-due loans.

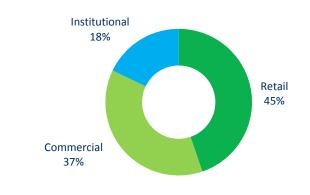
# Interbank has a diversified funding base coupled with a growing deposit base

#### Growing funding base with high component of deposits



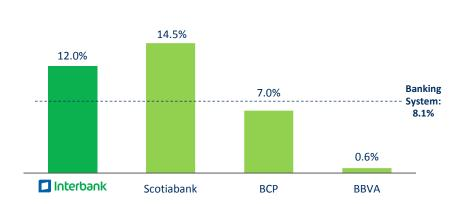
#### Well balanced deposits breakdown



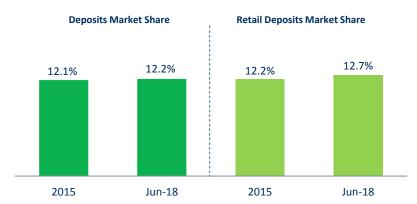


#### Interbank has a growing deposit-gathering franchise with suitable liquidity

Deposits 2Q18 YoY growth



Deposits market share evolution

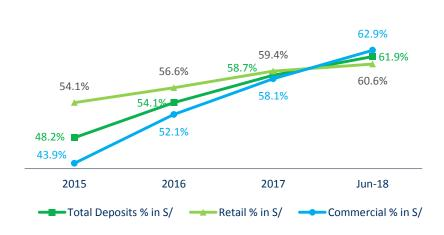


# Interbank has a healthy and balanced currency mix

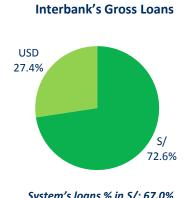
#### Gross Loans by segment & percentage in S/



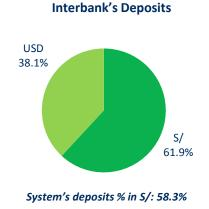
#### Deposits by segment & percentage in S/



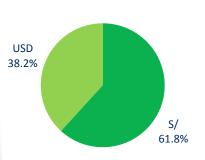
#### **Currency mix 2Q18**



*System's loans % in S/: 67.0%* 

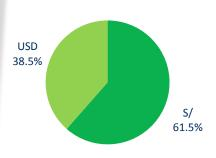


Interbank's Total Assets



System's total assets % in S/: 61.0%





System's liab. + equity % in S/: 60.7%

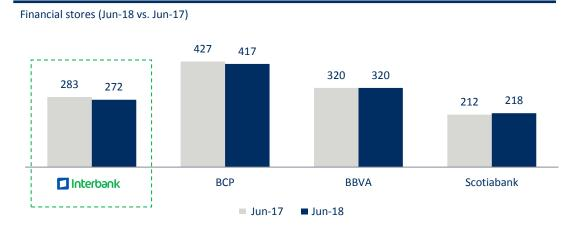
# Interbank has a convenient distribution network and a clear focus on digital banking







#### Digital transformation leads to efficiencies from branch rationalization

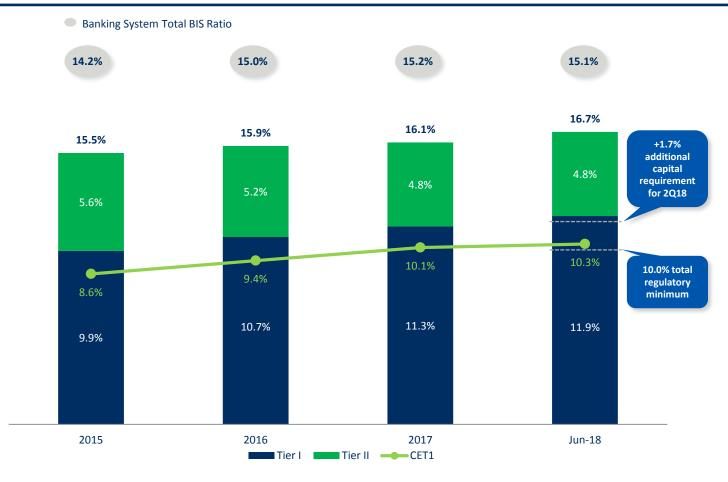


#### **Digital indicators**



# Interbank has solid capitalization levels

#### Interbank's capitalization levels are above Peru's banking system



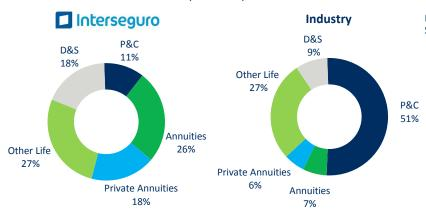




# Interseguro is a key player in Peru's life insurance business

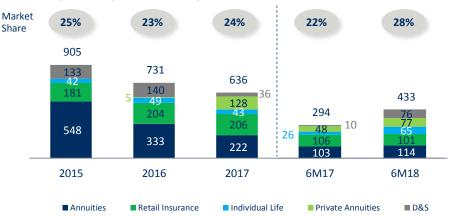
#### Strategic focus on life insurance

Premiums and collections breakdown (June 2018)

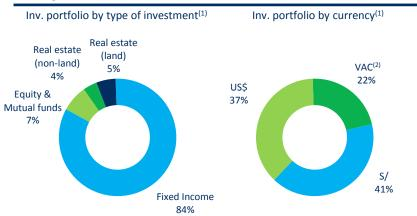


#### Introduction of new products to continue growing

Gross premiums plus collections by business unit (S/ mm)

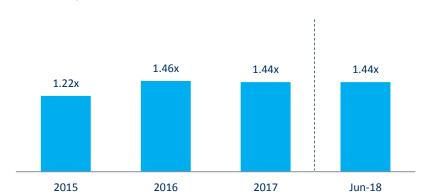


#### Strategic asset allocation



#### **Strong capitalization**

Net worth surplus (x)



Source: SBS and Company information as of June 2018.

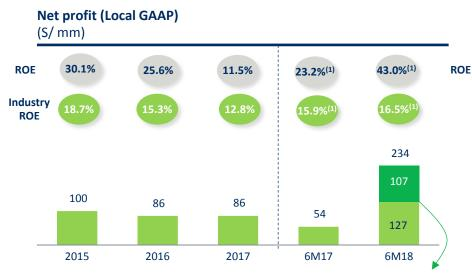
Note: Under Peruvian SBS GAAP.

By year-end 2014, Interseguro subscribed a two-year contract of disability and survivorship insurance related to the Private Pension System for the period 2015-2016. Premiums under this contract were totally reinsured. D&S premiums from 2018 onwards correspond to the acquired business of S. Sura.

(1) Under IFRS.(2) Indexed to inflation.

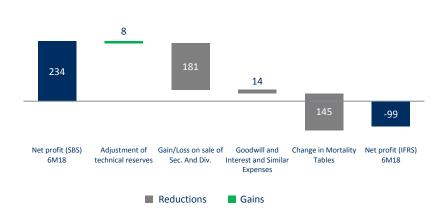


## Interseguro: High profitability leading to solid core earnings generation

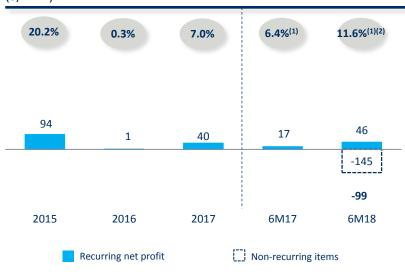


In 1Q18, Interseguro reported S/ 107 mm extraordinary income from S. Sura's net gain on sale of securities due to a rebalancing of the investment portfolio.

#### Net profit bridge from Local GAAP to IFRS (6M18 S/mm)



Net profit (IFRS) (S/mm)



#### **ROIP (Local GAAP)**



Extraordinary income from net gain on sale of securities in 1Q18 explained 2.0% of the 8.8% ROIP reported for the six months ended June 30, 2018.

Source: SMV and Company information as of June 2018.

<sup>(1)</sup> Annualized ROE for each period.

<sup>(2)</sup> ROE excluding one-time adjustment of technical reserves for S/ 144.8 million under IFRS due to the adoption of new mortality tables.

<sup>(3)</sup> Annualized ROIP for each period.



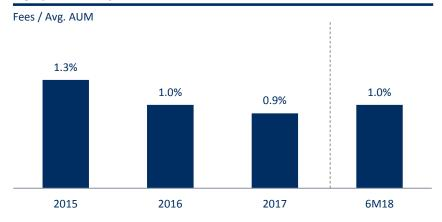
**■ Intercorp** Financial Services

# **Inteligo: Solid wealth management business**

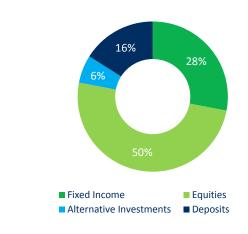
#### Positive trend in AUM + deposits growth...



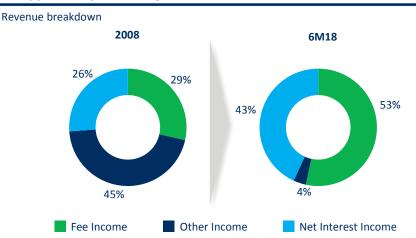
#### High profitability...



#### ... with a diversified client portfolio



#### ... supported by increasing fee and net interest income





# **IFS: Key investment highlights**


- Solid macro and industry-specific fundamentals
- Top performing economy in Latin America
- Growing middle class with potential for wealth creation
- Profitable financial system with low penetration and room for growth
- Unique platform to benefit from growth potential
- Leading retail banking platform
- Key player in life insurance business
- Growing wealth management business

Consistently delivering high growth & profitability

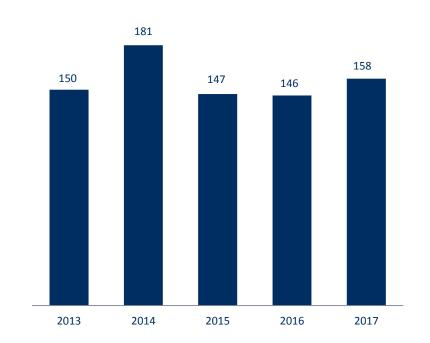
- Track record of sustainable growth
- Demonstrated ability to deliver superior results
- Consistently outperforming the system
- Clear strategy with strong corporate governance
- Steadily serving Peru's middle class and local corporates and SMEs
- Building analytical and digital capabilities for customer knowledge and superior experience
- Experienced management team and strong corporate governance

Unique combination of growth, profitability and asset quality

# IFS: Consistently delivering high growth & profitability

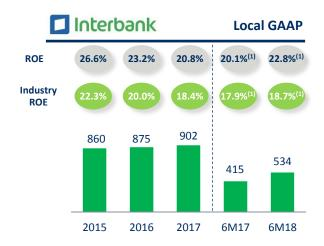


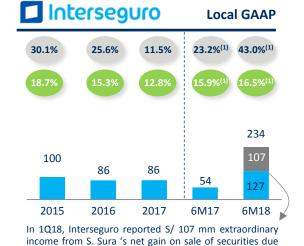


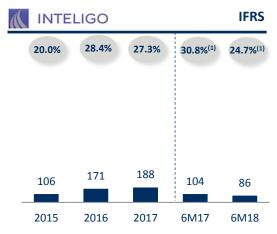


## IFS has a stable dividend inflow from its subsidiaries

#### Relevant Net Profit (S/mm)







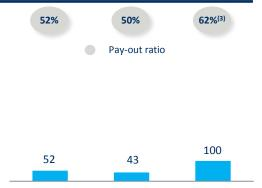
#### Dividends declared (S/mm)(2)





2015

to a rebalancing of the investment portfolio.



2016

2017





<sup>(1)</sup> Annualized ROE for each period.

<sup>(2)</sup> Dividends declared for the corresponding year's results.

<sup>(3)</sup> Results from combining 50% payout ratio at Interseguro and 84% payout ratio at S. Sura.
(4) Amounts in US Dollars converted at average FX exchange rate (3.184 Sol per US\$ for 2015, 3.375 Sol per US\$ for 2016 and 3.260 Sol per US\$ for 2017).

# **IFS: Key investment highlights**

- Solid macro and industry-specific fundamentals
- Top performing economy in Latin America
- Growing middle class with potential for wealth creation
- Profitable financial system with low penetration and room for growth
- Unique platform to benefit from growth potential
- Leading retail banking platform
- Key player in life insurance business
- Growing wealth management business

Consistently delivering high growth & profitability

- Track record of sustainable growth
- Demonstrated ability to deliver superior results
- Consistently outperforming the system
- Clear strategy and strong corporate governance
- Steadily serving Peru's middle class and local corporates and SMEs
- Building analytical and digital capabilities for customer knowledge and superior experience
- Experienced management team and strong corporate governance

Unique combination of growth, profitability and asset quality

# **Clear strategic priorities**

Intercorp Financial Services







# **Superior experience**

- Frictionless digital products and services to provide the best customer experience
- Customer journey and life-cycle management
- Self-service solutions

## **Smart bank**

- Deep analytics for customer knowledge and decision making
- Customer centricity
- Advanced models: commercial, risk, collections

# Transform from physical world

- World-class digital capabilities
- Technological and operational efficiency
- New role of financial stores
- New communication and customer service platforms

## **Talent**

- Foster analytical and digital skills
- Continue to attract new skillset
- Great Place to Work

Solid customer, revenue and earnings growth

# **Experienced management team and strong corporate governance**

#### Experienced and well-recognized management team

Company	Name	Position	International Experience	Years in Sector
Intercorp Financial Services Interbank	Luis Felipe Castellanos	CEO / CEO	✓	20
Intercorp Financial Services Interseguro	Gonzalo Basadre	Deputy CEO	0 🗸	22
INTELIGO	Reynaldo Roisenvit	CEO	✓	24
Intercorp Financial Services Interbank	Michela Casassa	CFO / CFO	<b>√</b>	23

#### Strong culture as exhibited by corporate awards



Interbank

Top 20 in Peru<sup>(1)</sup> for the past 16 years; #7 in LatAm<sup>(2)</sup> and #2 in Peru in 2017



Interseguro

Top 10 in Peru<sup>(3)</sup> for the past seven years; #11 in LatAm<sup>(2)</sup> in 2017





Top 15 in Peru<sup>(4)</sup> for the past seven years

**Sound governance practices** 

■ Intercorp Financial Services

Board of Directors with independent members ■ IFS: 2 out of 5

■ Interbank<sup>(5)</sup>: 9 out of 11

■ Interseguro<sup>(5)</sup>: 2 out of 6

■ Inteligo Bank<sup>(5)</sup>: 2 out of 7

Strong corporate governance standards for IFS and subsidiaries

- Relevant committees
  - Executive
  - Audit
  - Integral risk
  - Executive credit
  - Investments
  - Related party credit
  - Technology committee
- Highly supervised related party exposure, well below regulatory limits

Source: Company information.

(1) Companies with over 1,000 employees.

(2) Companies with over 500 employees.

(3) Companies with 251 to 1,000 employees.

(4) Companies with 30 to 250 employees.(5) Independent pursuant to local standards.

# **IFS: Key investment highlights**

- Solid macro and industry fundamentals
- Top performing economy in Latin America
- Growing middle class with potential for significant wealth creation
- Profitable financial system with low penetration and room for growth
- Unique platform to benefit from growth potential
- Leading retail banking platform
- Key player in life insurance business
- Growing wealth management business

Consistently delivering high growth & profitability

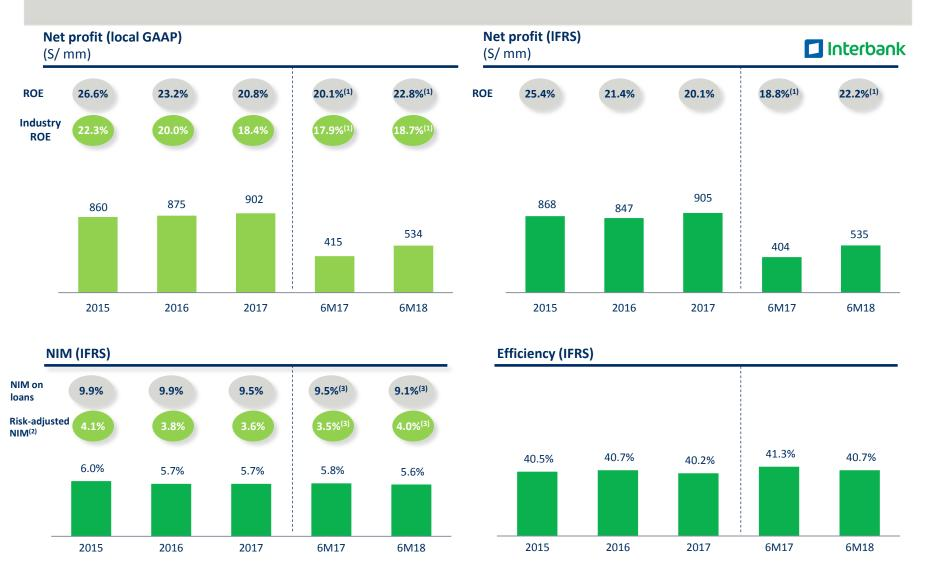
- Track record of sustainable growth
- Demonstrated ability to deliver superior results
- Consistently outperforming the system
- Clear strategy and strong corporate governance
- Steadily serving Peru's middle class and local corporates and SMEs
- Building analytical and digital capabilities for customer knowledge and superior experience
- Experienced management team and strong corporate governance

Unique combination of growth, profitability and asset quality



☐ Intercorp Financial Services

# Interbank: High profitability leading to solid earnings generation



Source: Company information as of June 2018.

<sup>(1)</sup> Annualized ROE for each period.

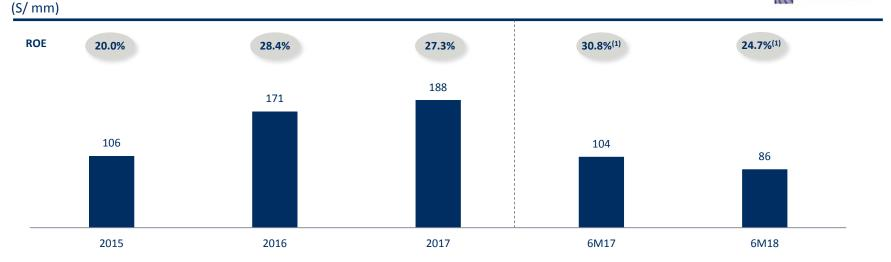
<sup>(2)</sup> NIM after provisions.

<sup>(3)</sup> Annualized NIM for each period. Risk-adjusted NIM excluding the effect of the release of construction sector provisions for S/ 62.9 MM in 2Q18. Including this effect, risk adjusted NIM was 4.3% for the six months ended June 30, 2018.

# Inteligo: High profitability leading to solid earnings generation











#### Efficiency<sup>(3)</sup>



Note: IFRS.

<sup>(1)</sup> Annualized ROE for each period.

<sup>(2)</sup> Figures for Inteligo Bank.

# **Recent bond issuances: IFS and Interbank**

#### **Summary of terms**

IFS 4.125% Senior unsecured due 2027

Issuer:	Intercorp Financial Services Inc. ("IFS")
Format:	Rule 144 A / Regulation S
Ratings:	BBB-/BBB (S&P/Fitch)
Structure:	Senior Unsecured
Amount issued:	US\$300 million
Maturity:	October 19, 2027
Coupon:	4.125%
Benchmark / level:	10-year UST / 2.323%
Spread to UST:	T+190bps
Yield:	4.223%
Listing/Law:	Luxemburg / State of New York
Joint Bookrunners:	BAML, JP Morgan, Interbank

#### **Summary of terms**

Interbank 3.375% Senior unsecured due 2023

Issuer:	Banco Internacional del Peru S.A.A. ("Interbank")
Format:	Rule 144 A / Regulation S
Ratings:	Baa2/BBB+ (Moody's/Fitch)
Structure:	Senior Unsecured
Amount issued:	US\$200 million
Maturity:	January 18, 2023
Coupon:	3.375%
Benchmark / level:	5-year UST / 2.339%
Spread to UST:	T+105bps
Yield:	3.389%
Listing/Law:	Luxemburg / State of New York
Joint Bookrunners:	BAML, JP Morgan, Interbank

# **Key financial figures – IFS (IFRS)**

	As and for the year ended December 31,			Growt	h / Avg.	As and for the six months ended June 30,		Growth / Avg.
S/ mm	2015	2016	2017	2017 vs. 2016	2016 vs. 2015	2017	2018	2018 vs. 2017
Balance Sheet								
Total gross loans	26,758	27,907	29,189	4.6%	4.3%	28,235	31,369	11.1%
Total assets	50,001	51,714	60,524	17.0%	3.4%	50,639	60,144	18.8%
Total deposits	28,488	30,098	32,608	8.3%	5.7%	28,629	30,910	8.0%
Total equity	4,461	4,998	5,837	16.8%	12.0%	5,143	6,501	26.4%
Income Statement								
Net interest and similar income	2,421	2,623	2,689	2.5%	8.3%	1,311	1,554	18.5%
Provision for loan losses, net of recoveries	(646)	(784)	(828)	5.7%	21.3%	(437)	(285)	-34.7%
Total other income	1,444	1,230	1,388	12.9%	-14.9%	654	617	-5.7%
Net Premiums	775	592	500	-15.7%	-23.6%	233	299	28.4%
Adjustment of technical reserves	(629)	(405)	(240)	-40.7%	-35.6%	(121)	(206)	70.2%
Net claims and benefits incurred	(259)	(318)	(412)	29.6%	22.9%	(172)	(358)	108.3%
Total premiums earned less claims and benefits	(113)	(131)	(153)	16.9%	16.2%	(60)	(265)	342.3%
Total other expenses	(1,708)	(1,674)	(1,753)	4.7%	-2.0%	(859)	(900)	4.7%
Total net profit	1,021	950	1,033	8.8%	-6.9%	482	495	2.7%
Key Ratios								
Net interest margin	5.8%	5.6%	5.4%	-20 bps	-20 bps	5.5%	5.5%	0 bps
ROAA	2.3%	1.9%	2.0%	10 bps	-40 bps	1.9%	1.6%	-30 bps
ROAE	23.6%	19.9%	19.3%	-60 bps	-370 bps	18.7%	15.9%	-280 bps
Efficiency ratio (1)	39.2%	40.1%	39.4%	-70 bps	90 bps	40.3%	38.1%	-220 bps
Past-due-loan ratio	2.2%	2.5%	2.7%	20 bps	30 bps	2.7%	2.6%	-10 bps







# **Key financial figures – By segment (IFRS)**

	As and for the year ended December 31,			Growth / Avg.		As and for the six months ended June 30,		Growth / Avg.
S/ mm	2015	2016	2017	2017 vs. 2016	2016 vs. 2015	2017	2018	2018 vs. 2017
Banking	_	_	_					
Total gross loans	25,100	26,238	27,876	6.2%	4.5%	26,612	30,124	13.2%
Total deposits	25,881	26,899	30,559	13.6%	3.9%	25,814	28,993	12.3%
Total net profit	868	847	905	6.9%	-2.5%	404	535	32.6%
Net interest margin	6.0%	5.7%	5.7%	0 bps	-30 bps	5.8%	5.6%	-20 bps
ROAE	25.4%	21.4%	20.1%	-130 bps	-400 bps	18.8%	22.2%	340 bps
Efficiency ratio (1)	40.5%	40.7%	40.2%	-50 bps	20 bps	41.3%	40.7%	-60 bps
Past-due-loan ratio	2.3%	2.6%	2.9%	30 bps	30 bps	2.8%	2.7%	-10 bps
Insurance								
Net Premiums	775	592	500	-15.7%	-23.6%	233	299	28.4%
Adjustment of technical reserves	(629)	(405)	(240)	-40.7%	-35.6%	(121)	(206)	70.2%
Net claims and benefits incurred	(259)	(318)	(412)	29.6%	22.9%	(172)	(358)	108.3%
Total premiums earned less claims and benefits	(113)	(131)	(153)	16.9%	16.2%	(60)	(265)	342.3%
Total net profit	94	1	40	n.m.	-98.5%	17	(99)	n.m.
ROAE	20.2%	0.3%	7.0%	n.m.	n.m.	6.4%	n.m.	n.m.
Wealth Management								
AUM + Deposits	13,192	14,864	13,994	-5.9%	12.7%	14,899	14,584	-2.1%
Total net profit	106	171	188	9.8%	62.0%	104	86	-17.7%
Fee income from financial services, net	122	117	117	0.1%	-4.2%	58	65	13.0%
ROAE	20.0%	28.4%	27.3%	-110 bps	840 bps	30.8%	24.7%	-610 bps

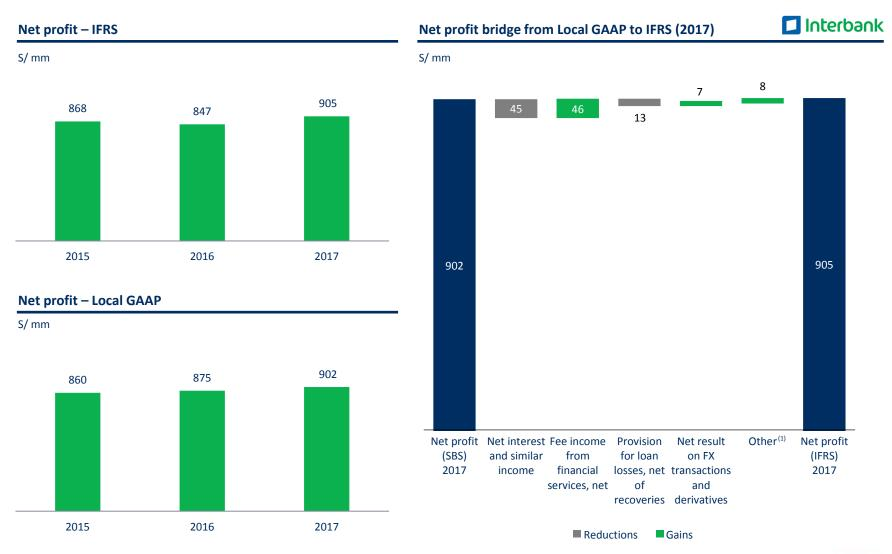


<sup>(1)</sup> Efficiency ratio is calculated by dividing (x) salaries and employee benefits plus administrative expenses plus depreciation and amortization by (y) net interest and similar income plus fee income plus other income.



# Interbank's net profit

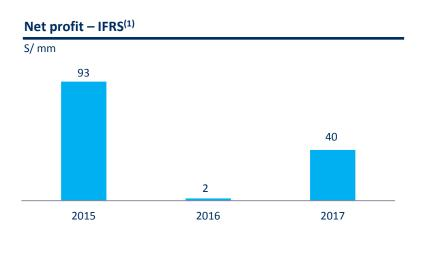
## IFRS vs. Local GAAP





# Interseguro's net profit

#### IFRS vs. Local GAAP



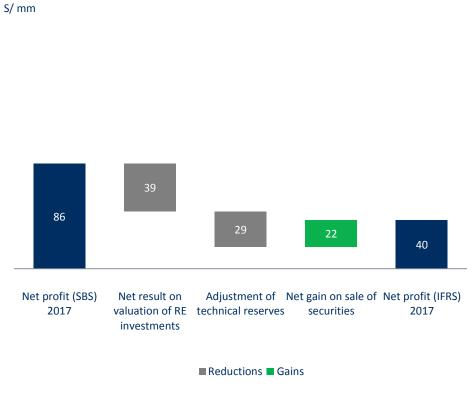
#### Net profit – Local GAAP

S/ mm



#### Net profit bridge from Local GAAP to IFRS (2017)





(1) Attributable to shareholders.

# Intercorp Financial Services