

Disclaimer

The information contained herein is being provided by Intercorp Financial Services Inc. ("IFS" or the "Company") solely for informational purposes. This material is only a summary and does not contain all material information concerning the Company. Recipients of this presentation are not to construe the contents of this presentation as legal, tax or investment advice and should consult their own advisors in this regard. This presentation does not constitute an offer of, or an invitation to purchase, any of the Company's common shares in any jurisdiction in which such offer or invitation would be unlawful. All of the information contained herein and any related information is proprietary to the Company and recipients may not, directly or indirectly, disclose or permit its agents, representatives, or affiliates to disclose, such information for any purpose whatsoever. This presentation may not be photocopied, reproduced or distributed to others in whole or in part without the Company's prior written consent.

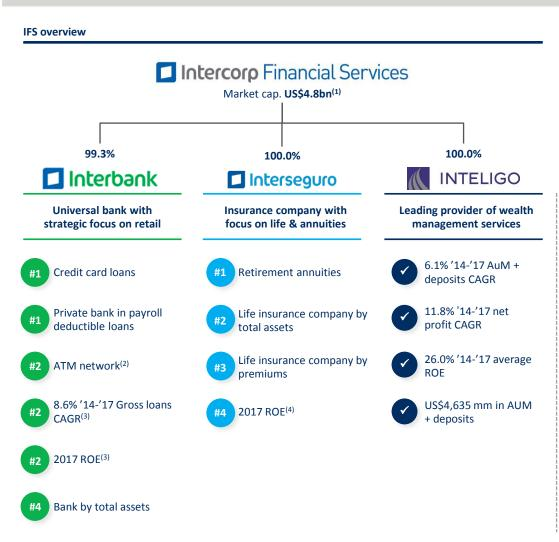
This presentation contains certain statements and estimates provided by the Company with respect to the anticipated future performance of the Company. Such forward-looking statements reflect the Company's current expectations or beliefs concerning future events, and actual results of operations may differ materially from historical results or current expectations in such forward-looking statements. Recipients are cautioned that any such forward-looking statements are and will be, as the case may be, subject to many risks, uncertainties and factors, including those relating to the consolidated operations and business of the Company. These and various other factors may adversely affect the estimates and assumptions on which these forward-looking statements are based, many of which are beyond our control. You are cautioned not to place undue reliance on these forward-looking statements, which are based on the current view of management on future events. Neither the Company nor its advisors, officers, employees, directors or agents, make any representation nor shall assume any responsibility in the event actual performance of the Company differs from what is provided herein. Moreover, the Company, its advisors, officers, employees, directors or agents shall not have any obligation whatsoever to update, correct, amend or adjust this presentation based on information attained or events occurred after its disclosure.


The Company prepares the financial information included in the presentation in accordance with International Financial Reporting Standards (IFRS). We have included in this presentation certain information reported by the Peruvian Superintendency of Banks, Insurance and Private Pension Fund Administrators (Superintendencia de Banca, Seguros y AFPs, or "SBS") and the Peruvian Securities Commission (Superintendencia del Mercado de Valores, or "SMV") for the Peruvian banking and insurance sector as a whole as well as for individual financial institutions in Peru, including Interbank and Interseguro, our subsidiaries, which report to the SBS and the SMV in accordance with accounting principles prescribed by the SBS ("Peruvian SBS GAAP" or "Local GAAP"). All financial information in this presentation regarding our relative market position and financial performance vis-a-vis the financial services and insurance sectors in Peru are based, out of necessity, on information obtained from SBS and SMV statistics. Information in this presentation regarding our relative market position and financial performance, however, do not include information relating to Inteligo, our subsidiary, as Inteligo is not regulated by and does not report to the SBS or the SMV. In addition, for certain financial information related to our compound annual growth rate we have included such information pursuant to Peruvian SBS GAAP in order to be able to show our growth over a longer period than three years. IFRS differs in certain respects from Peruvian SBS GAAP. Consequently, information presented in this presentation in accordance with Peruvian SBS GAAP or based on information from the SBS or SMV may not be comparable with our financial information prepared in accordance with IFRS.



☐ Intercorp Financial Services

IFS is a leading provider of financial services in Peru with a solid balance sheet and a diversified source of dividend flows





Source: SBS and Company information as of September 2018. (1) As of January 10th, 2019.

⁽²⁾ Considers 1,611 ATMs and 367 coin dispenser machines or 'monederos' as of September 2018.

⁽³⁾ Ranking among four largest Peruvian banks.

⁽⁴⁾ Ranking among ten largest Peruvian insurance companies.

ROE calculated based on Interseguro's standalone net income before the acquisition of S. Sura.

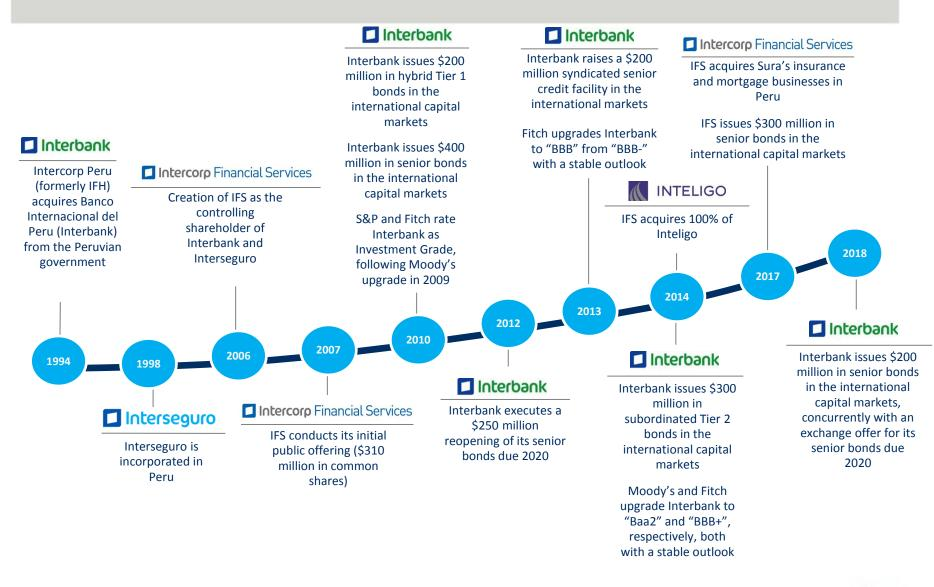
⁽⁵⁾ Contribution before eliminations of intercompany transactions and holding company expenses.
(6) Based on assets for 2017 and dividends declared for 2017.

⁽⁷⁾ Net Income in IFRS.

⁽⁸⁾ For Interbank only.

⁽⁹⁾ Dividends declared for year 2017.

IFS has consolidated its leading position in the Peruvian financial system



IFS is part of Intercorp, one of Peru's leading business groups

- Intercorp Peru is the holding company for one of Peru's largest economic groups, whose businesses are mainly focused on: financial services, retail, and education
- Over US\$ 5.5 bn in annual revenues(1)
- Two listed companies with a combined market capitalization of more than US\$ 6.9 bn⁽²⁾
- More than 76,000 employees(2)
- Over US\$ 2 bn raised in debt capital markets(1)



⁽¹⁾ Information as of December 2017.

⁽²⁾ Information as of September 2018.

⁽³⁾ Strategic partners.



IFS: Key investment highlights

- Solid macro and industry fundamentals
- Top performing economy in Latin America
- Growing middle class with potential for wealth creation
- Profitable financial system with low penetration and room for growth
- Unique platform to benefit from growth potential
- Leading retail banking platform
- Key player in life insurance business
- Growing wealth management business

Consistently delivering high growth & profitability

- Track record of sustainable growth
- Demonstrated ability to deliver superior results
- Consistently outperforming the system
- Clear strategy and strong corporate governance
- Steadily serving Peru's middle class and local corporates and SMEs
- Building analytical and digital capabilities for customer knowledge and superior experience
- Experienced management team and strong corporate governance

Unique combination of growth, profitability and asset quality

IFS: Key investment highlights

- Solid macro and industry fundamentals
- Top performing economy in Latin America
- Growing middle class with potential for wealth creation
- Profitable financial system with low penetration and room for growth
- Unique platform to benefit from growth potential
- Leading retail banking platform
- Key player in life insurance business
- Growing wealth management business

Consistently delivering high growth & profitability

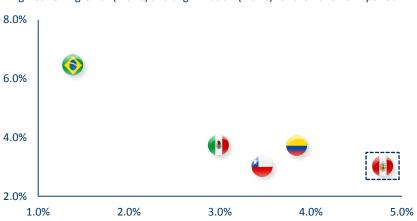
- Track record of sustainable growth
- Demonstrated ability to deliver superior results
- Consistently outperforming the system
- Clear strategy and strong corporate governance
- Steadily serving Peru's middle class and local corporates and SMEs
- Building analytical and digital capabilities for customer knowledge and superior experience
- Experienced management team and strong corporate governance

Unique combination of growth, profitability and asset quality

Peru is the top performing economy in Latin America

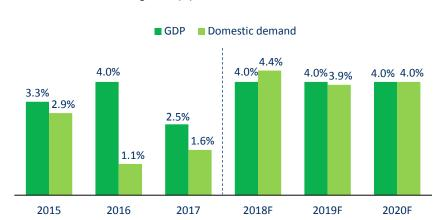
Peru has outperformed its LatAm peers since 2010

Avg. real GDP growth (X-axis) and avg. inflation (Y-axis) for the 2010-2017 period

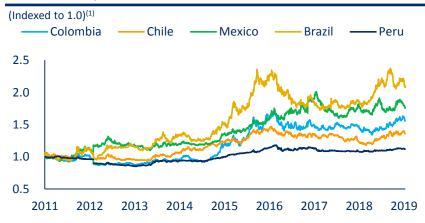


Peru is poised to grow over the next years

GDP & domestic demand growth (%)



Stable currency



Attractive country risk profile

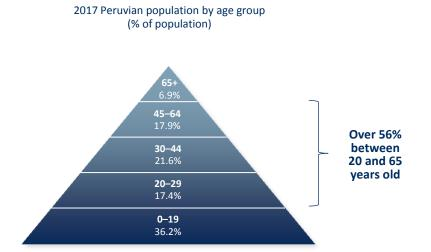
EMBIG spread (bps)⁽²⁾ 344 263 215 165 159 Chile Peru Colombia Brazil Mexico Moody's **A1** Α3 Baa2 Ba₂ **A3**

Source: BCRP, Bloomberg and EIU. For Peru's growth estimates, Inflation Report published by the Peruvian Central Bank, as of December 2018.

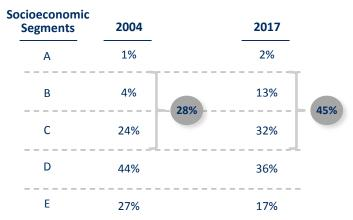
⁽¹⁾ As of January 10th, 2019.(2) As of January 8th, 2019.

Peru has an emerging middle class with potential for wealth creation

Peru has a young population with an emerging middle class



Peruvian households by socioeconomic segment⁽¹⁾ (% of households)



Peruvian economy reaching the tipping point that transformed Chile in the early 2000's

Profile of Chilean financial system in 2004⁽²⁾ GDP per capita: US\$6,211 Per capita: Retail loans: US\$1,380 Credit cards per capita: 0.2 Premiums⁽³⁾: US\$252 Pension AuM: US\$3,789 Profile of Chilean financial system in 2017 GDP per capita: US\$15,346 Per capita: Retail loans: US\$5,880 Credit cards per capita: 0.6 Premiums⁽³⁾: US\$731 Pension AuM: US\$3,789

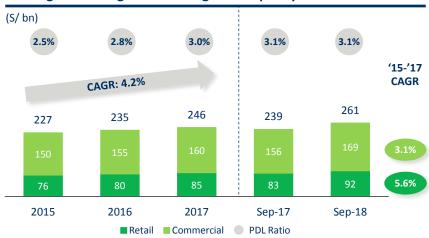
Profile of Peruvian financial system in 2017 GDP per capita: US\$6,572 Per capita: Retail loans: US\$829 Credit cards per capita: 0.3 Premiums(4): US\$109 Pension AuM: US\$1,516

Source: Enaho-INEI, Ipsos Peru, Apoyo Consultoria, World Bank, IMF, Peruvian SBS, Chilean SVS and Company information. Note: Under Peruvian SBS GAAP.

- (1) Apoyo Consultoria "Distribución de Hogares según NSE 2017 Peru Urbano".
- (2) Source: World Bank and Chilean SBIF.
- (3) AACH Asociación de Aseguradores de Chile.
- (4) APESEG Asociación Peruana de Empresas de Seguros.

Peru has a profitable financial system with low penetration and room for additional growth

Stable gross loans growth and high asset quality



Solid total capital evolution

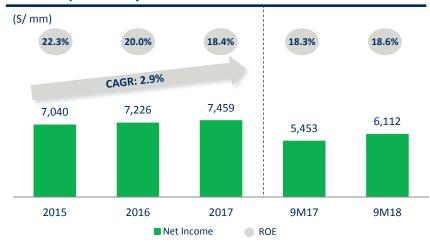


Source: SBS as of September 2018, EIU, INEI, Peruvian Central Bank, local financial regulators and 2017 Swiss Re Sigma Report. Note: Under Peruvian SBS GAAP.

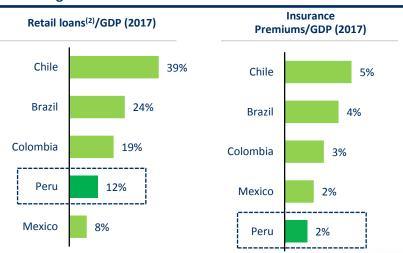
(1) Considers annualized ROAE for 9M17 and 9M18.

(2) Includes consumer and mortgage loans.

Sustained profitability(1)



Room for growth in financial services





IFS: Key investment highlights

- Solid macro and industry fundamentals
- Top performing economy in Latin America
- Growing middle class with potential for wealth creation
- Profitable financial system with low penetration and room for growth
- Unique platform to benefit from growth potential
- Leading retail banking platform
- Key player in life insurance business
- Growing wealth management business

Consistently delivering high growth & profitability

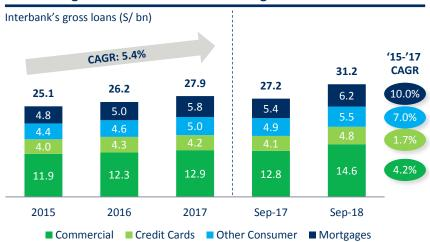
- Track record of sustainable growth
- Demonstrated ability to deliver superior results
- Consistently outperforming the system
- Clear strategy and strong corporate governance
- Steadily serving Peru's middle class and local corporates and SMEs
- Building analytical and digital capabilities for customer knowledge and superior experience
- Experienced management team and strong corporate governance

Unique combination of growth, profitability and asset quality



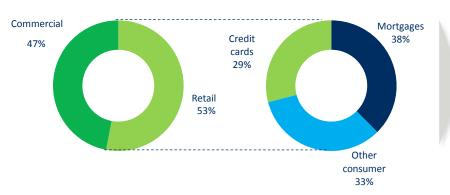
Interbank has delivered sustained growth with a strategic focus on Retail

Diversified growth across different loan segments

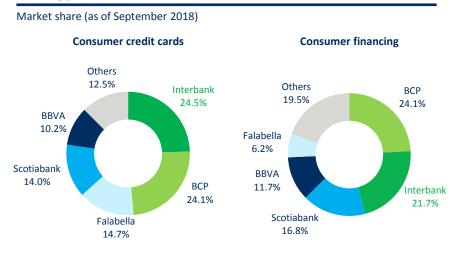


Strategic focus on retail and consumer financing...

Interbank's gross loans breakdown

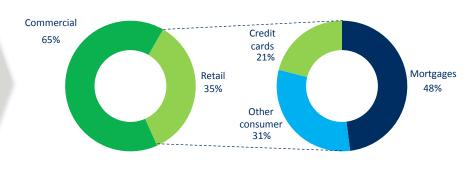


Leading position in credit cards and consumer loans



... when compared to the system

System's gross loans breakdown

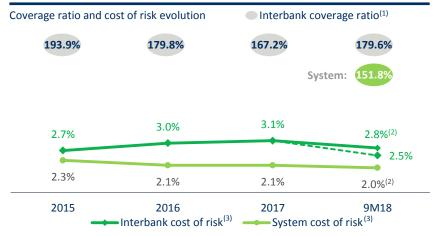


Interbank has solid risk management capabilities

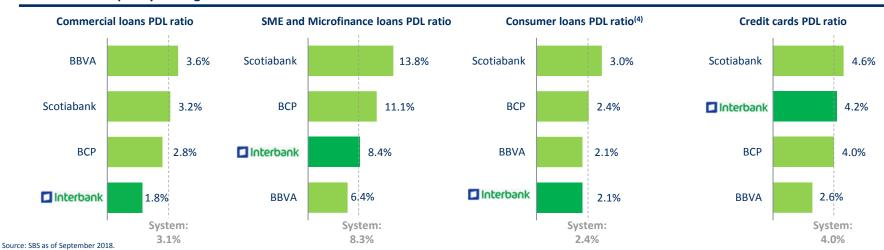
Better asset quality than the system despite focus on retail



Cost of risk reflects loan mix, resulting in high coverage ratio



Balanced asset quality among businesses



Note: Under Peruvian SBS GAAP.

⁽¹⁾ Allowance for loan losses as a percentage of past-due loans.

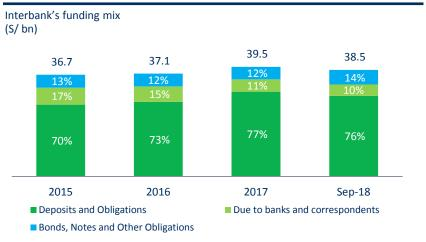
⁽²⁾ Cost of risk including the effect of voluntary provisions for S/ 100.0 million constituted in January 2018 to cover potential risks related to the exposure to the construction sector, net of a release of these provisions for S/ 14.5 million in the period. Excluding these items, cost of risk was 2.5% for Interbank and 2.0% for the system, for the nine months ended September 30, 2018.

⁽³⁾ Cost of risk is calculated as provision expense divided by average loans

⁽³⁾ Cost of risk is calculated as provision expense divided(4) Consumer loans excluding credit card loans.

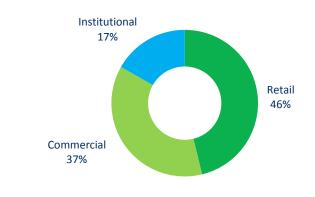
Interbank has a diversified funding base coupled with a growing deposit base

Growing funding base with high component of deposits



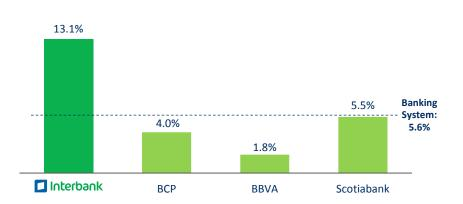
Well balanced deposits breakdown



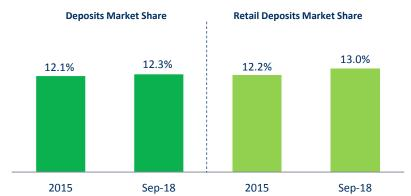


Interbank has a growing deposit-gathering franchise with suitable liquidity

Deposits 3Q18 YoY growth



Deposits market share evolution

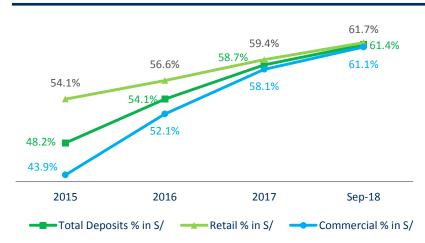


Interbank has a healthy and balanced currency mix

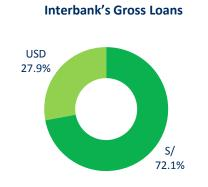
Gross Loans by segment & percentage in S/



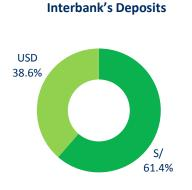
Deposits by segment & percentage in S/



Currency mix 3Q18

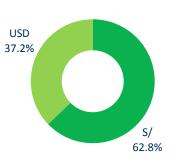


System's loans % in S/: 67.8%



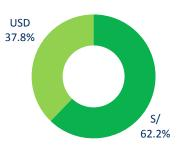
System's deposits % in S/: 59.6%

Interbank's Total Assets



System's total assets % in S/: 62.7%

Interbank's Liabilities + Equity



System's liab. + equity % in S/: 61.9%



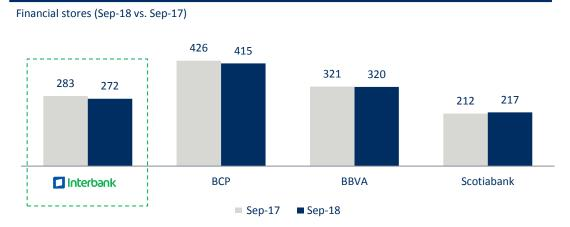
Interbank has a convenient distribution network and a clear focus on digital banking



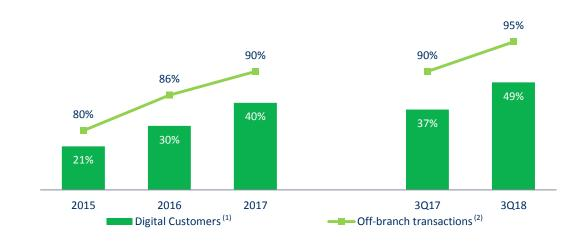




Digital transformation leads to efficiencies from branch rationalization



Digital indicators



Interbank has solid capitalization levels

Interbank's capitalization levels are above Peru's banking system



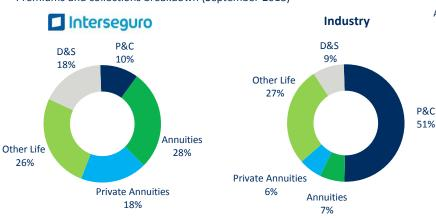
- SBS has adopted Basel II since 2008
- SBS introduced a first set of Basel III standards between 2012 and 2016:
 - o Additional capital based on risk profile
 - Higher risk-weightings on certain products
- SBS approved implementation of an additional set of Basel III standards to phase in between 2017 and 2026:
 - Annual 10% phase out of existing T1 instruments, yet allowing its eligibility as T2 capital
 - CET1 measure for the purposes of calculating the trigger level on T1 instruments
 - Higher risk-weightings on deferred tax assets and intangibles and deductions on effective capital



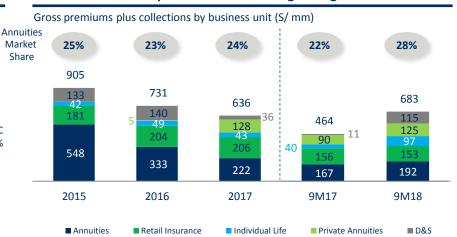
Interseguro is a key player in Peru's life insurance business

Strategic focus on life insurance

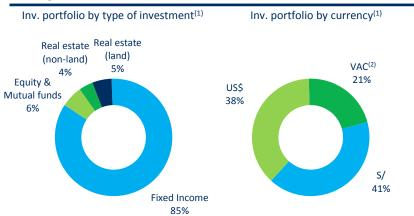
Premiums and collections breakdown (September 2018)



Introduction of new products to continue growing



Strategic asset allocation



Strong capitalization



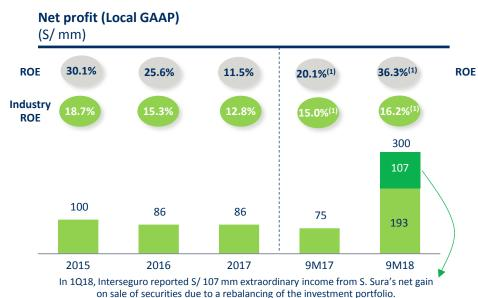
Source: SBS and Company information as of September 2018. Note: Under Peruvian SBS GAAP.

By year-end 2014, Interseguro subscribed a two-year contract of disability and survivorship insurance related to the Private Pension System for the period 2015-2016. Premiums under this contract were totally reinsured. D&S premiums from 2018 onwards correspond to the acquired business of S. Sura. (1) Under IFRS.

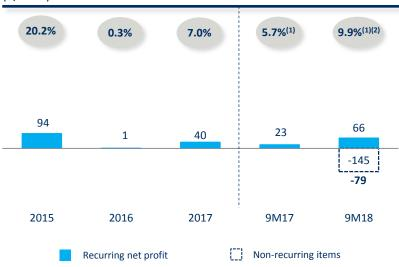
(2) Indexed to inflation.



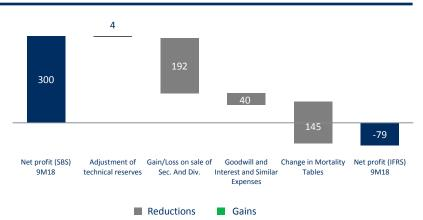
Interseguro: High profitability leading to solid core earnings generation



Net profit (IFRS) (S/mm)



Net profit bridge from Local GAAP to IFRS (9M18 S/ mm)



ROIP (Local GAAP)



Extraordinary income from net gain on sale of securities in 1Q18 explained 1.3% of the 8.1% ROIP reported for the nine months ended September 30, 2018.

Source: SMV and Company information as of September2018.

⁽¹⁾ Annualized ROE for each period.

⁽²⁾ ROE excluding one-time adjustment of technical reserves for S/ 144.8 million under IFRS due to the adoption of new mortality tables.

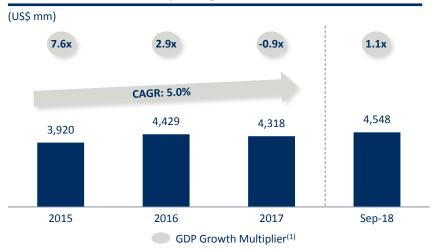
⁽³⁾ Annualized ROIP for each period.



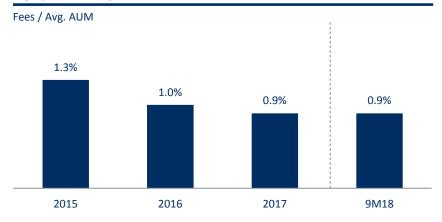
■ Intercorp Financial Services

Inteligo: Solid wealth management business

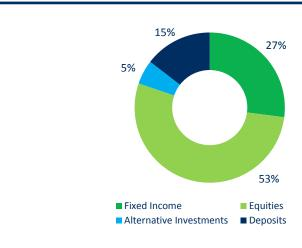
Positive trend in AUM + deposits growth...



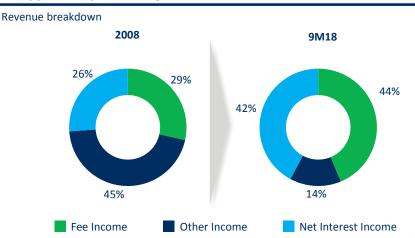
High profitability...



... with a diversified client portfolio



... supported by increasing fee and net interest income





IFS: Key investment highlights

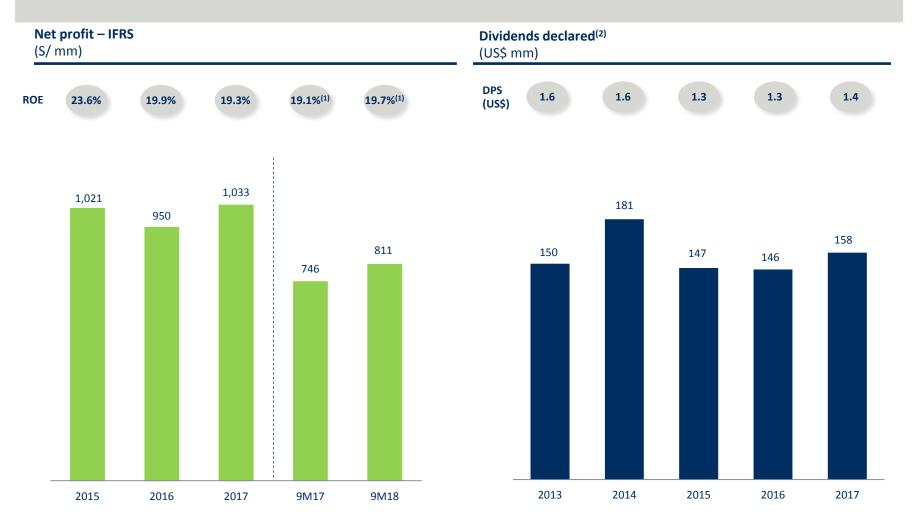
- Solid macro and industry-specific fundamentals
- Top performing economy in Latin America
- Growing middle class with potential for wealth creation
- Profitable financial system with low penetration and room for growth
- Unique platform to benefit from growth potential
- Leading retail banking platform
- Key player in life insurance business
- Growing wealth management business

Consistently delivering high growth & profitability

- Track record of sustainable growth
- Demonstrated ability to deliver superior results
- Consistently outperforming the system
- Clear strategy with strong corporate governance
- Steadily serving Peru's middle class and local corporates and SMEs
- Building analytical and digital capabilities for customer knowledge and superior experience
- Experienced management team and strong corporate governance

Unique combination of growth, profitability and asset quality

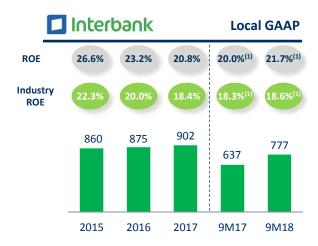
IFS: Consistently delivering high growth & profitability



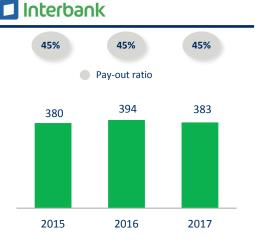


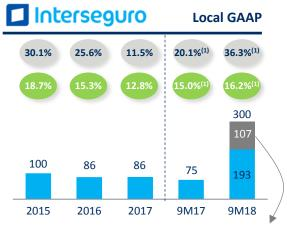
IFS has a stable dividend inflow from its subsidiaries

Relevant Net Profit (S/mm)



Dividends declared (S/mm)(2)















INTELIGO



80%

Pay-out ratio

80%

INTELIGO (4)

80%

IFRS

⁽¹⁾ Annualized ROE for each period.

⁽²⁾ Dividends declared for the corresponding year's results.

⁽³⁾ Results from combining 50% payout ratio at Interseguro and 84% payout ratio at S. Sura.

⁽⁴⁾ Amounts in US Dollars converted at average FX exchange rate (3.184 Sol per US\$ for 2015, 3.375 Sol per US\$ for 2016 and 3.260 Sol per US\$ for 2017).

IFS: Key investment highlights

- Solid macro and industry-specific fundamentals
- Top performing economy in Latin America
- Growing middle class with potential for wealth creation
- Profitable financial system with low penetration and room for growth
- Unique platform to benefit from growth potential
- Leading retail banking platform
- Key player in life insurance business
- Growing wealth management business

Consistently delivering high growth & profitability

- Track record of sustainable growth
- Demonstrated ability to deliver superior results
- Consistently outperforming the system
- Clear strategy and strong corporate governance
- Steadily serving Peru's middle class and local corporates and SMEs
- Building analytical and digital capabilities for customer knowledge and superior experience
- Experienced management team and strong corporate governance

Unique combination of growth, profitability and asset quality

Clear strategic priorities

Intercorp Financial Services







Superior experience

- Frictionless digital products and services to provide the best customer experience
- Customer journey and life-cycle management
- Self-service solutions

Smart bank

- Deep analytics for customer knowledge and decision making
- Customer centricity
- Advanced models: commercial, risk, collections

Transform from physical world

- World-class digita capabilities
- Technological and operational efficiency
- New role of financial stores
- New communication and customer service platforms

Talent

- Foster analytical and digital skills
- Continue to attract new skillset
- Great Place to Work

Solid customer, revenue and earnings growth

Experienced management team and strong corporate governance

Experienced and well-recognized management team

Company	Name	Position	International Experience	Years in Sector
Intercorp Financial Services Interbank	Luis Felipe Castellanos	CEO / CEO	✓	20
Intercorp Financial Services Interseguro	Gonzalo Basadre	Deputy CEO	0 🗸	22
INTELIGO	Reynaldo Roisenvit	CEO	✓	24
Intercorp Financial Services Interbank	Michela Casassa	CFO / CFO	√	23

Strong culture as exhibited by corporate awards



Interbank

Top 20 in Peru⁽¹⁾ for the past 17 years; #7 in LatAm⁽²⁾ and #2 in Peru in 2018



■ Interseguro

Top 10 in Peru⁽³⁾ for the past 8 years; #11 in LatAm⁽²⁾ in 2017





Top 15 in Peru⁽⁴⁾ for the past 8 years

Sound governance practices

■ Intercorp Financial Services

Board of Directors with independent members ■ IFS: 2 out of 5

■ Interbank⁽⁵⁾: 8 out of 10

■ Interseguro⁽⁵⁾: 2 out of 6

■ Inteligo Bank⁽⁵⁾: 2 out of 7

Strong corporate governance standards for IFS and subsidiaries

- Relevant committees
 - Executive
 - Audit
 - Integral risk
 - Executive credit
 - Investments
 - Related party credit
 - Technology committee
- Highly supervised related party exposure, well below regulatory limits

Source: Company information.

(1) Companies with over 1.000 employees.

(2) Companies with over 500 employees.

(3) Companies with 251 to 1,000 employees.

(4) Companies with 30 to 250 employees.(5) Independent pursuant to local standards.

IFS: Key investment highlights

- Solid macro and industry fundamentals
- Top performing economy in Latin America
- Growing middle class with potential for significant wealth creation
- Profitable financial system with low penetration and room for growth
- Unique platform to benefit from growth potential
- Leading retail banking platform
- Key player in life insurance business
- Growing wealth management business

Consistently delivering high growth & profitability

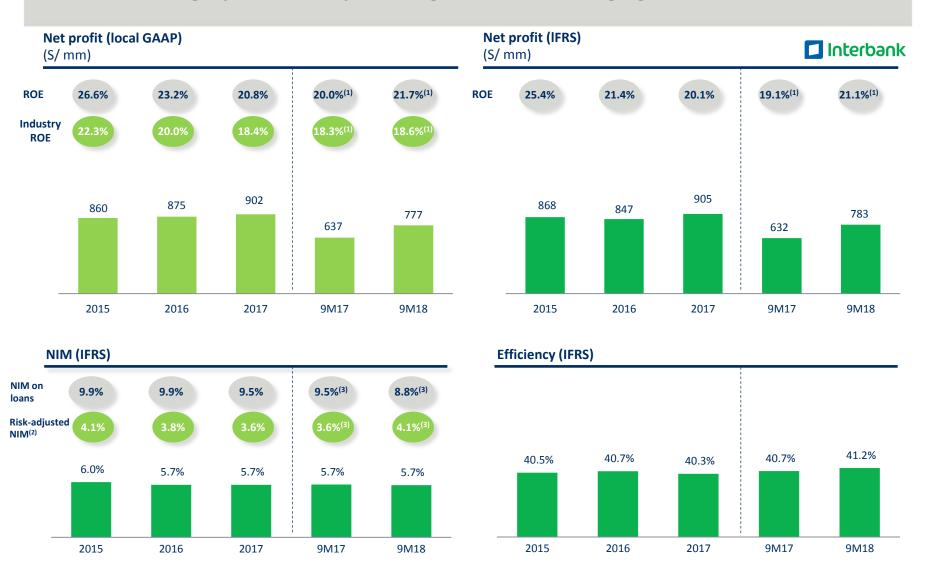
- Track record of sustainable growth
- Demonstrated ability to deliver superior results
- Consistently outperforming the system
- Clear strategy and strong corporate governance
- Steadily serving Peru's middle class and local corporates and SMEs
- Building analytical and digital capabilities for customer knowledge and superior experience
- Experienced management team and strong corporate governance

Unique combination of growth, profitability and asset quality



☐ Intercorp Financial Services

Interbank: High profitability leading to solid earnings generation



Source: Company information as of September 2018.

⁽¹⁾ Annualized ROE for each period.

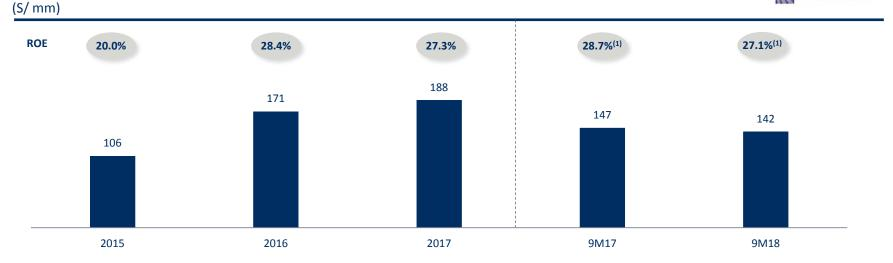
⁽²⁾ NIM after provisions.

⁽³⁾ Annualized NIM for each period. Risk-adjusted NIM excluding the effect of the release of construction sector provisions for S/ 62.9 million in 2Q18. Including this effect, risk adjusted NIM was 4.3% for the nine months ended September 30, 2018.

Inteligo: High profitability leading to solid earnings generation











Efficiency⁽³⁾



Note: IFRS.

⁽¹⁾ Annualized ROE for each period.

⁽²⁾ Figures for Inteligo Bank.

Recent bond issuances: IFS and Interbank

Summary of terms

IFS 4.125% Senior unsecured due 2027

Issuer:	Intercorp Financial Services Inc. ("IFS")
Format:	Rule 144 A / Regulation S
Ratings:	BBB-/BBB (S&P/Fitch)
Structure:	Senior Unsecured
Amount issued:	US\$300 million
Maturity:	October 19, 2027
Coupon:	4.125%
Benchmark / level:	10-year UST / 2.323%
Spread to UST:	T+190bps
Yield:	4.223%
Listing/Law:	Luxemburg / State of New York
Joint Bookrunners:	BAML, JP Morgan, Interbank

Summary of terms

Interbank 3.375% Senior unsecured due 2023

Issuer:	Banco Internacional del Peru S.A.A. ("Interbank")
Format:	Rule 144 A / Regulation S
Ratings:	Baa2/BBB+ (Moody's/Fitch)
Structure:	Senior Unsecured
Amount issued:	US\$200 million
Maturity:	January 18, 2023
Coupon:	3.375%
Benchmark / level:	5-year UST / 2.339%
Spread to UST:	T+105bps
Yield:	3.389%
Listing/Law:	Luxemburg / State of New York
Joint Bookrunners:	BAML, JP Morgan, Interbank

Key financial figures – IFS (IFRS)

	As and for the year ended December 31,		Growth / Avg.		As and for the nine months ended September 30,		Growth / Avg.	
S/ mm	2015	2016	2017	2017 vs. 2016	2016 vs. 2015	2017	2018	2018 vs. 2017
Balance Sheet								
Total gross loans	26,758	27,907	29,175	4.5%	4.3%	28,761	32,431	12.8%
Total assets	50,001	51,714	60,435	16.9%	3.4%	51,190	60,785	18.7%
Total deposits	28,488	30,098	32,608	8.3%	5.7%	28,551	31,072	8.8%
Total equity	4,461	4,998	5,837	16.8%	12.0%	5,400	7,001	29.6%
Income Statement								
Net interest and similar income	2,421	2,623	2,689	2.5%	8.3%	1,980	2,334	17.9%
Provision for loan losses, net of recoveries	(646)	(784)	(828)	5.7%	21.3%	(639)	(451)	-29.4%
Total other income	1,444	1,230	1,382	12.4%	-14.9%	1,017	961	-5.5%
Net Premiums	775	592	500	-15.7%	-23.6%	361	473	31.0%
Adjustment of technical reserves	(629)	(405)	(240)	-40.7%	-35.6%	(196)	(266)	36.1%
Net claims and benefits incurred	(259)	(318)	(412)	29.6%	22.9%	(266)	(547)	105.8%
Total premiums earned less claims and benefits	(113)	(131)	(153)	16.9%	16.2%	(100)	(340)	239.1%
Total other expenses	(1,708)	(1,674)	(1,747)	4.3%	-2.0%	(1,285)	(1,363)	6.1%
Total net profit	1,021	950	1,033	8.8%	-6.9%	746	811	8.7%
Key Ratios								
Net interest margin	5.8%	5.6%	5.4%	-20 bps	-20 bps	5.5%	5.5%	0 bps
ROAA	2.3%	1.9%	2.0%	10 bps	-40 bps	2.0%	1.8%	-20 bps
ROAE	23.6%	19.9%	19.3%	-60 bps	-370 bps	19.1%	16.8%	-230 bps
Efficiency ratio (1)	37.8%	38.2%	37.1%	-110 bps	40 bps	37.5%	36.0%	-150 bps
Past-due-loan ratio	2.2%	2.5%	2.7%	20 bps	30 bps	2.7%	2.5%	-20 bps



⁽¹⁾ Efficiency ratio is calculated by dividing (x) salaries and employee benefits plus administrative expenses plus depreciation and amortization by (y) net interest and similar income plus fee income plus other income plus net premiums earned.

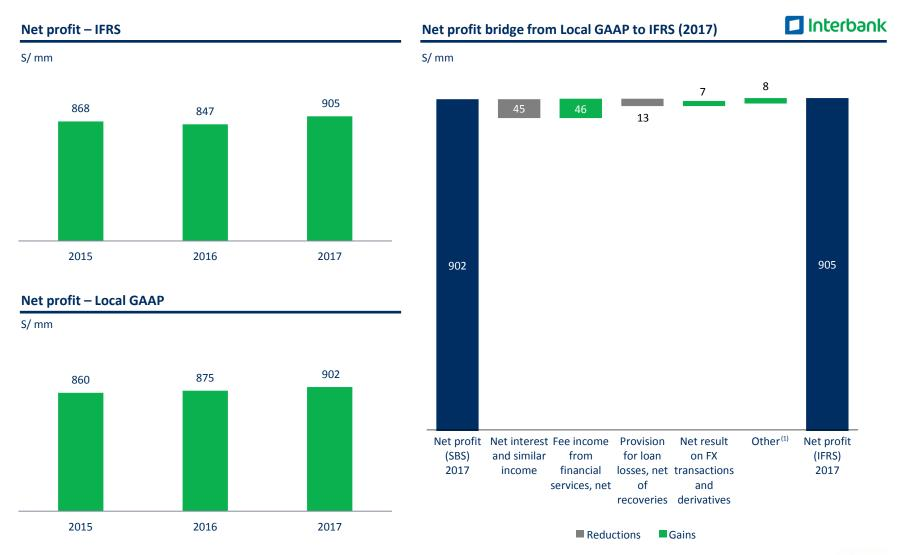


Key financial figures – By segment (IFRS)

	As and for the year ended December 31,		Growth / Avg.		As and for the nine months ended September 30,		Growth / Avg.	
S/ mm	2015	2016	2017	2017 vs. 2016	2016 vs. 2015	2017	2018	2018 vs. 2017
Banking								
Total gross loans	25,100	26,238	27,862	6.2%	4.5%	27,181	31,154	14.6%
Total deposits	25,881	26,899	30,559	13.6%	3.9%	25,819	29,079	12.6%
Total net profit	868	847	905	6.9%	-2.5%	632	783	24.0%
Net interest margin	6.0%	5.7%	5.7%	0 bps	-30 bps	5.7%	5.7%	0 bps
ROAE	25.4%	21.4%	20.1%	-130 bps	-400 bps	19.1%	21.1%	200 bps
Efficiency ratio (1)	40.5%	40.7%	40.3%	-40 bps	20 bps	40.7%	41.2%	50 bps
Past-due-loan ratio	2.3%	2.6%	2.9%	30 bps	30 bps	2.8%	2.6%	-20 bps
Insurance								
Net Premiums	775	592	500	-15.7%	-23.6%	361	473	31.0%
Adjustment of technical reserves	(629)	(405)	(240)	-40.7%	-35.6%	(196)	(266)	36.1%
Net claims and benefits incurred	(259)	(318)	(412)	29.6%	22.9%	(266)	(547)	105.8%
Total premiums earned less claims and benefits	(113)	(131)	(153)	16.9%	16.2%	(100)	(340)	239.1%
Total net profit	94	1	40	n.m.	-98.5%	23	(79)	n.m.
ROAE	20.2%	0.3%	7.0%	n.m.	n.m.	5.7%	n.m.	n.m.
Wealth Management								
AUM + Deposits	13,192	14,864	13,994	-5.9%	12.7%	14,810	15,295	3.3%
Total net profit	106	171	188	9.8%	62.0%	147	142	-3.6%
Fee income from financial services, net	122	117	117	0.1%	-4.2%	86	92	7.3%
ROAE	20.0%	28.4%	27.3%	-110 bps	840 bps	28.7%	27.1%	-160 bps

Interbank's net profit

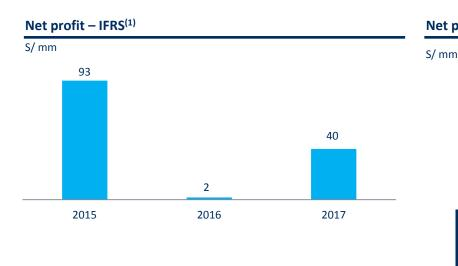
IFRS vs. Local GAAP





Interseguro's net profit

IFRS vs. Local GAAP



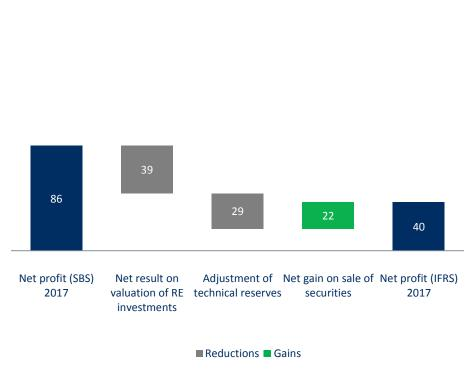
Net profit - Local GAAP

S/ mm



Net profit bridge from Local GAAP to IFRS (2017)







Intercorp Financial Services