Management Presentation

November 2012



Disclaimer

This presentation is not an offer of securities for sale in the United States or any other jurisdiction. Securities may not be offered or sold in the United States absent registration with the United States Securities and Exchange Commission, or an exemption from registration. Intercorp Financial Services and its affiliates do not intend to register securities for sale in the United States. Any public offering of securities to be made in the United States would be made only by means of a prospectus that could be obtained from Intercorp Financial Services and that would contain detailed information about Intercorp Financial Services and its management, as well as financial statements. Copies of this presentation are not being, and should not be, distributed in or sent into the United States.

This presentation is directed only at persons who (i) are outside the United Kingdom, (ii) have professional experience in matters related to investments or (iii) are persons falling within Article 49(2) (high net worth companies, unincorporated associations, etc.) of the Financial Services and Markets Act 2000 (Financial Promotion) Order 2005 (all such persons together being referred to as "Relevant Persons"). This presentation is directed only at Relevant Persons and must not be acted on or relied on by persons who are not Relevant Persons. Any investment or investment activity to which this presentation relates is available only to Relevant Persons and will be engaged only with Relevant Persons.

This presentation is not an offer or a solicitation of any offer to buy any securities of Intercorp Financial Services or its affiliates in the European Economic Area. In the European Economic Area, any offer to acquire securities of Intercorp Financial Services or its affiliates, if made, will solely be made to qualified investors (within the meaning of Directive 2003/71/EC).



Investment highlights

Strong economic and financial system

- Peru is an economic success with outstanding macroeconomic performance
- The Peruvian financial system is strong and has solid performance indicators
- Banking and insurance industries with high growth potential

Leading franchise in financial services

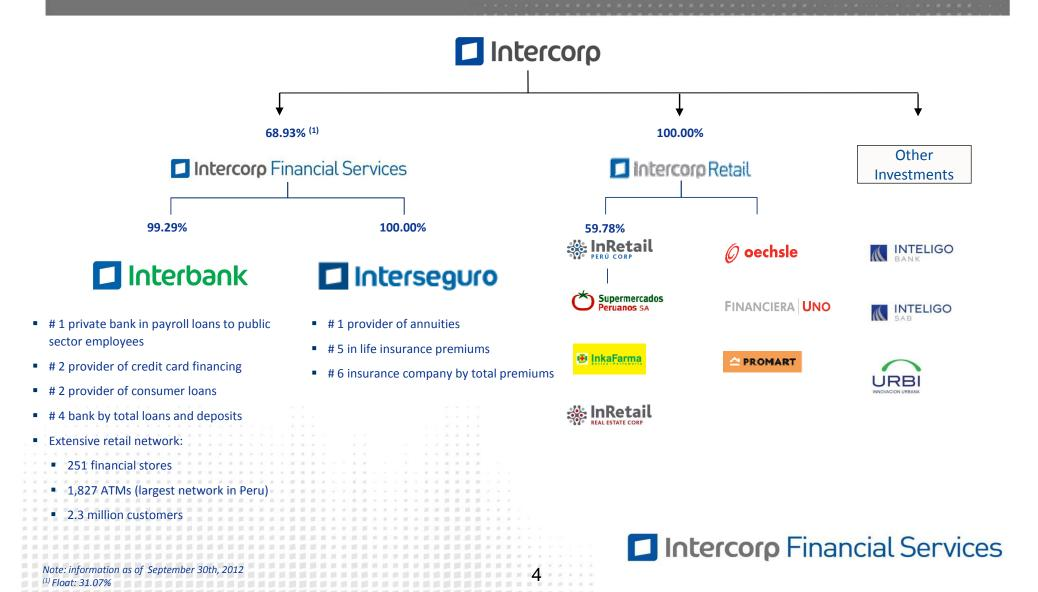
- Leading retail bank and annuities insurance company in Peru
- High quality loan and investment portfolios
- Excellent margins with a stable and low cost of funding
- Experienced management and motivated workforce

Demonstrated ability to deliver results

- Sustained track record of healthy growth, solid financial performance and responsible capital management
- Above average profitability



IFS – A leading financial services company in Peru



IFS financial highlights

Selected financial information (S/. million)							
	2009	2010	2011	September	2007 to 2Q12		
				2012	CAGR		
Total assets	18,250	21,881	22,712	26,101	17.9%		
Total loans (1)	9,950	12,085	14,125	14,911	20.9%		
Retail loans (2)	4,877	5,828	7,043	7,713	22.5%		
Total deposits	11,521	11,967	13,113	14,701	16.7%		
Shareholder's equity (3)	1,809	2,097	2,359	2,628	15.9%		
Net income (3,4)	507	499	698	770			
ROE (4)	32.1%	26.2%	34.0%	32.9%			
ROA (4)	2.9%	2.5%	3.1%	3.2%			
NIM (Interbank) ₍₄₎	8.9%	8.6%	7.5%	7.6%			
PDLs/Total Loans (Interbank)	1.5%	1.5%	1.5%	1.8%			



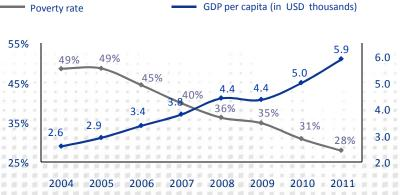
⁽¹⁾ Includes total performing loans

⁽²⁾ Includes performing consumer and mortgage loans
(3) Attributable to IFS shareholders

1. Strong economic and financial system

Peru is an economic success...

Impressive economic growth Real GDP Growth 07-11 Average annual growth rate 2012E (1) 6.4% 4.9% 4.6% 3.8% 3.7% 2.4% Peru Colombia Chile Mexico Argentina Brazil **Increased purchasing power**

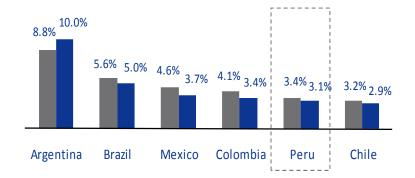


Low inflation environment

Inflation

07-11 Average annual inflation rate

2012E (1)



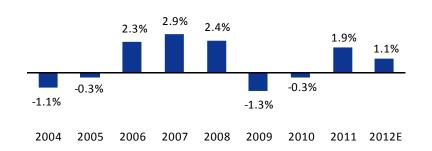
Strengthened middle class

Social & economic	Urban		
segment	2003	2010	
A/B	11%	12%]
С	30%	35%	J +6%
D	37%	30%	-6%
E	22%	23%	

...with strong macroeconomic fundamentals

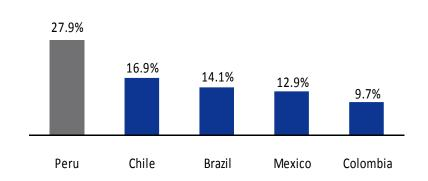
Responsible fiscal policy

Budget Balance (% GDP)



Solid reserve position

Net International Reserves (% GDP) (1)



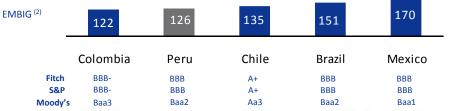
Relatively stable currency (Indexed to US\$1.0) (2)



(1) As of December 31st 2011 (2) As of November 9th 2012. Bloomberg, BCRP

Attractive country risk profile

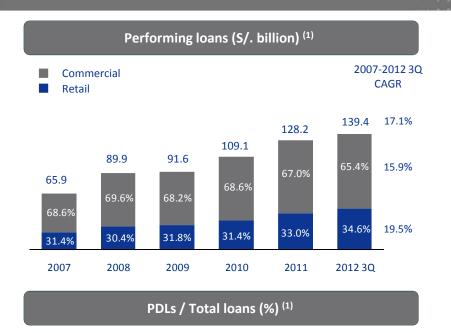
External Debt (1) 23.1% 24.9% 39.7% 16.2% 24.7% (% GDP)

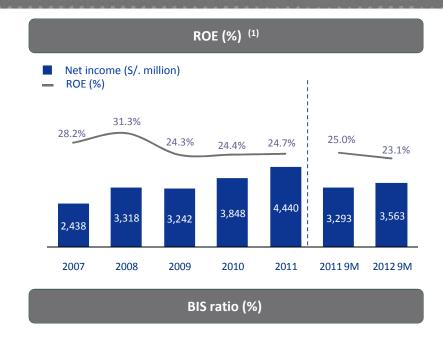


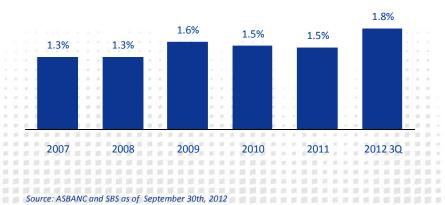
■ Intercorp Financial Services

8

The banking system has experienced profitable, solid growth...

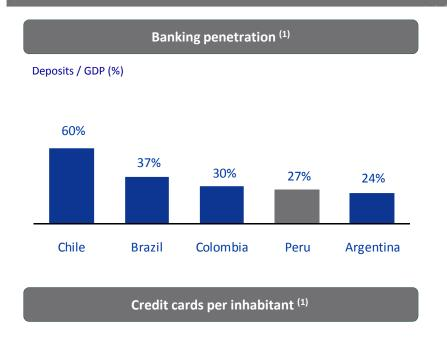








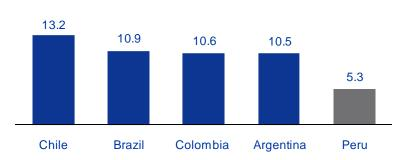
...and has significant growth potential





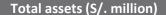
Source: Local superintendencies, Local Central Banks, Felaban, Euromonitor, IMF, Wall Street research (1) As of December 2011

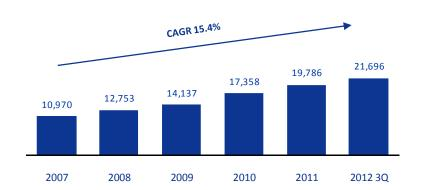




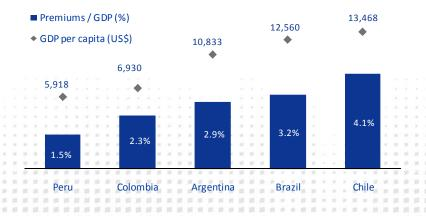
■ Intercorp Financial Services

High growth potential also in the insurance industry

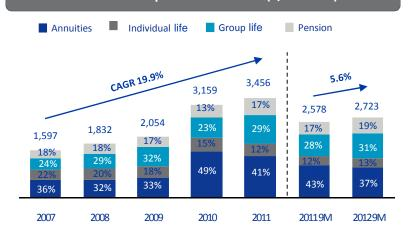




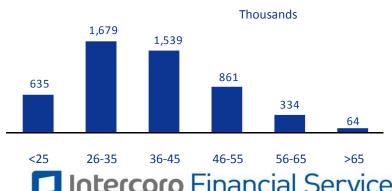
Premiums / GDP & GDP per capita (1)



Life insurance premiums in Peru (S/. million)



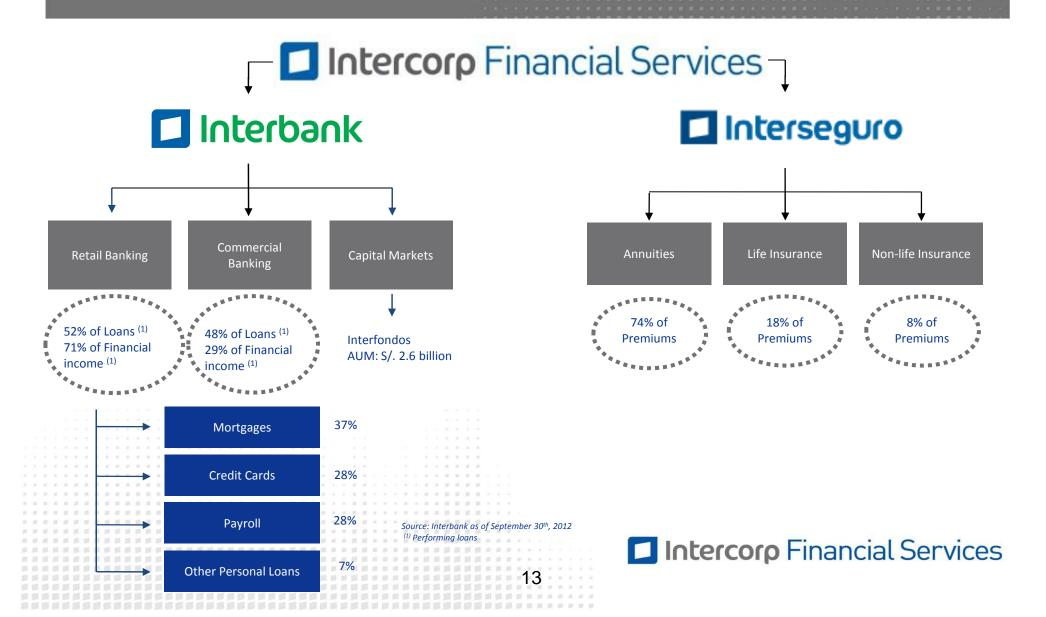
Affiliates to private pension system by age group (2)



Intercorp Financial Services

2. Leading franchise in financial services

IFS: strategic focus on retail banking and annuities



A clear and consistent strategy

Unique value proposition

- Convenience
- Speed
- Service

Experienced management team & motivated workforce


- Professional management team with significant local and international experience
- Interbank is the only Peruvian company to be ranked one of the Top 20
 Best Companies to Work For, ten years in a row
- Strong corporate governance

Sound risk management

- High growth with strong asset quality
- Experienced risk management team focused on monitoring and managing risks across all business areas
- Development of data mining and customer scoring models

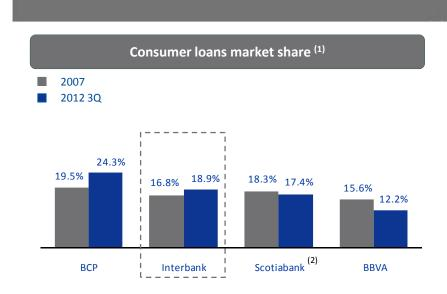
Above average, profitable growth

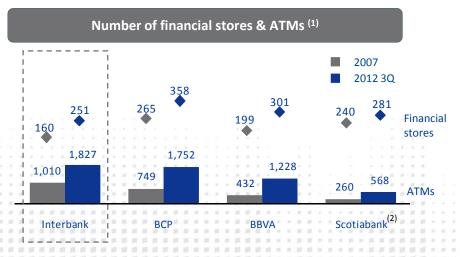
- One of the fastest growing banks in terms of performing loans (CAGR 07-3Q12 of 20.9% vs. 17.1% for the banking system)
- As of 2011, Interbank's ROE (31.7%) was significantly higher than the banking system's average (24.7%) and ROE for Interseguro (56.7%) was the highest in the insurance industry

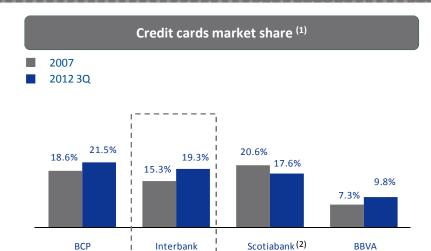


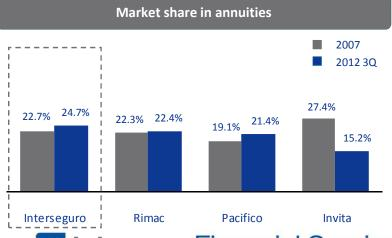


Leading position in retail banking and annuities









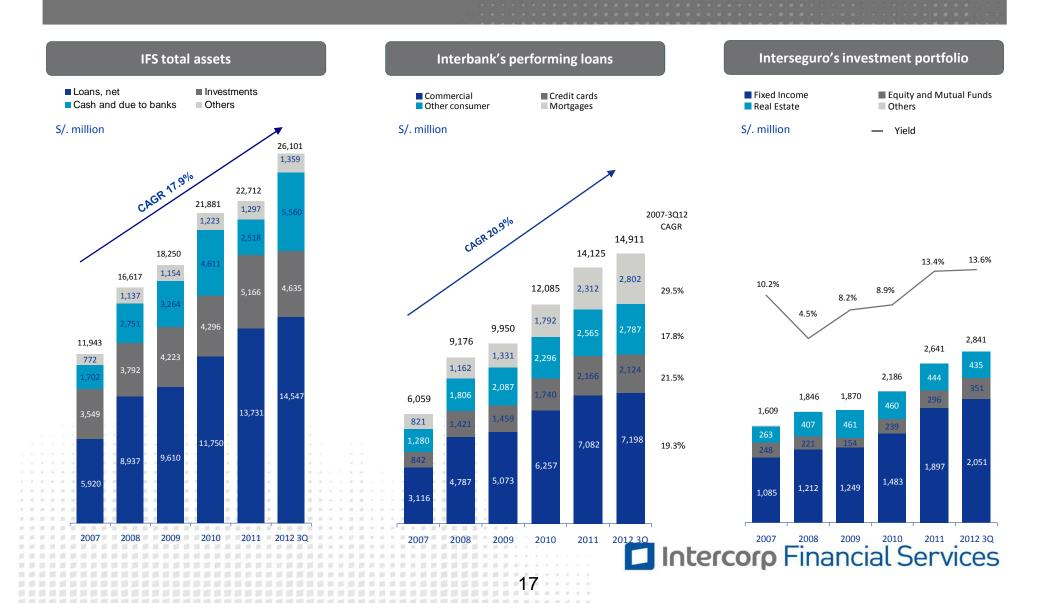
Intercorp Financial Services

Source: ASBANC as of June 30th, 2012
(1) The banking system includes Banco del Trabajo and CrediScotia

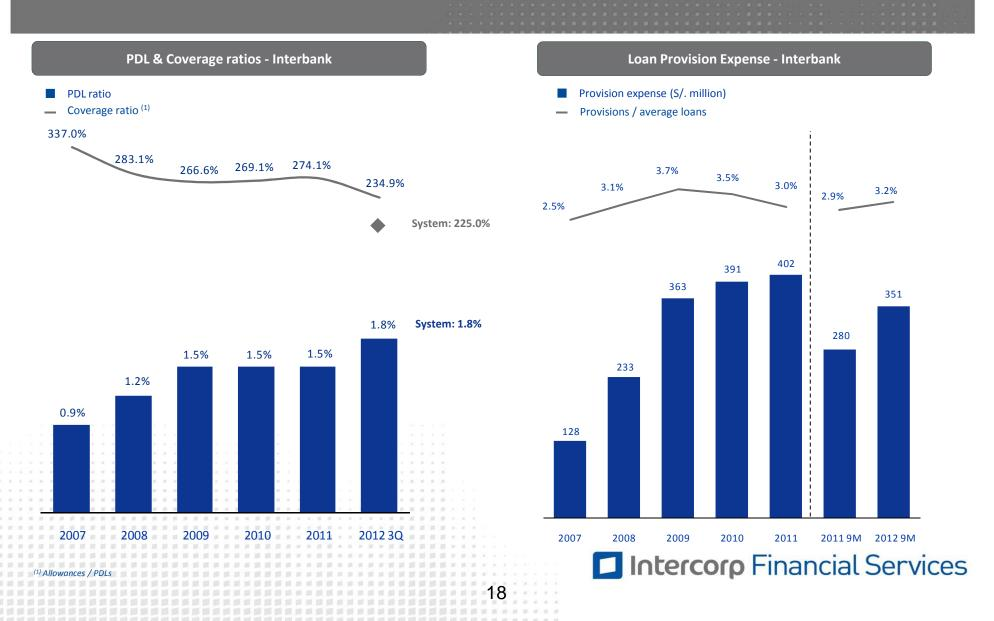
(2) Scotiabank includes Banco del Trabajo and CrediScotia

3. Demonstrated ability to deliver results

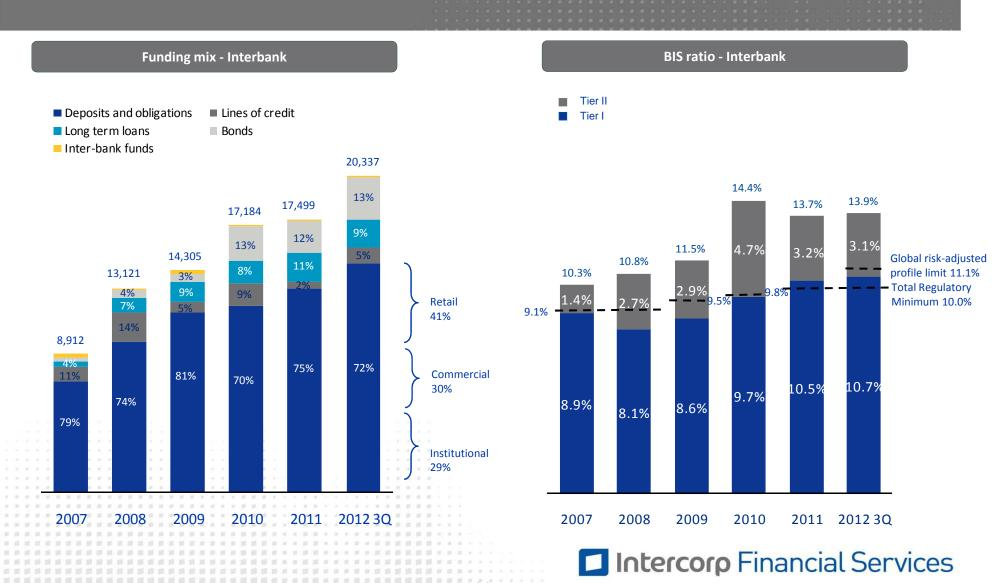
Significant asset growth



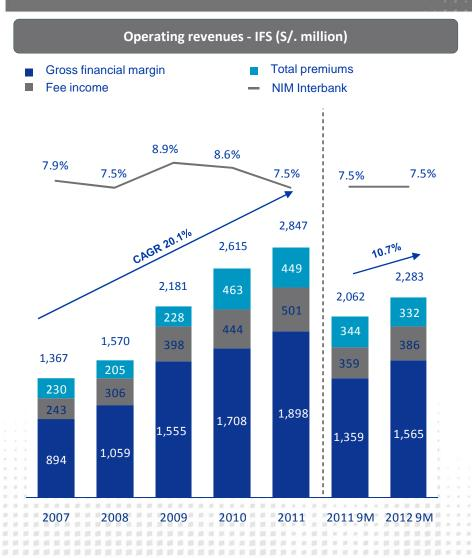
Strong asset quality



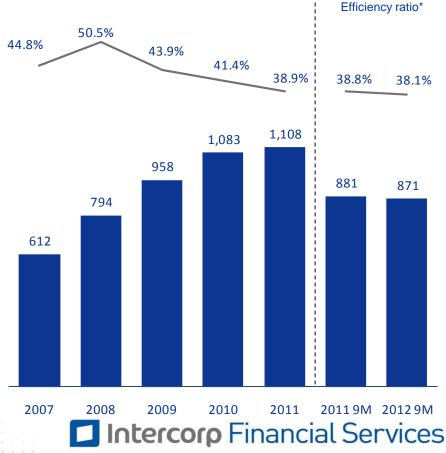
Stable funding and responsible capital management



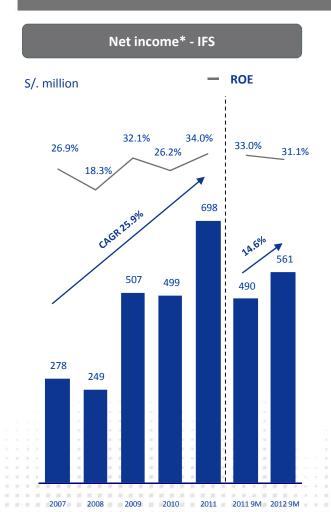
Consistent and strong revenue growth with improvements in efficiency



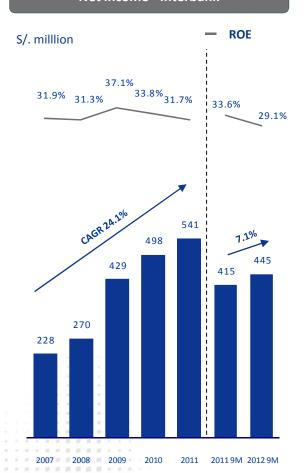
Operating expenses - IFS (S/. million)



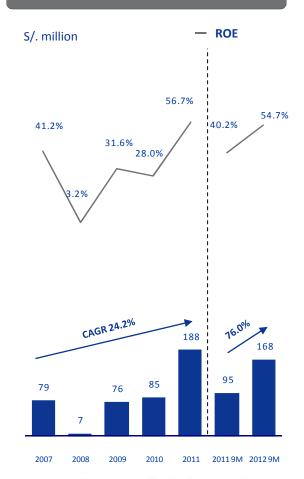
Significant growth in net income



Net income - Interbank



Net income - Interseguro



Attributable to IFS shareholders

Intercorp Financial Services

Investment highlights

Strong economic and financial system

- Peru is an economic success with outstanding macroeconomic performance
- The Peruvian financial system is strong and has solid performance indicators
- Banking and insurance industries with high growth potential

Leading franchise in financial services

- Leading retail bank and annuities insurance company in Peru
- High quality loan and investment portfolios
- Excellent margins with a stable and low cost of funding
- Experienced management and motivated workforce

Demonstrated ability to deliver results

- Sustained track record of healthy growth, solid financial performance and responsible capital management
- Above average profitability



Intercorp Financial Services